# ANZ-Roy Morgan Australian Consumer Confidence Media Release

### 26 February 2019



This is not personal advice. It does not consider your objectives or circumstances. Please refer to the Important Notice.

#### Contributors

Shaurya Mishra Junior Economist +91 80 6795 0463 shaurya.mishra@anz.com

David Plank Head of Australian Economics +61 2 8037 0029 david.plank@anz.com

Follow us on Twitter @ANZ\_Research

Contact research@anz.com

Series available at Bloomberg AU: ALLX AUANZ <GO> NZ: ALLX NZANZ <GO>

Previous reports available to subscribers on ANZ Live

## **Confidence in a holding pattern**

- ANZ-Roy Morgan Australian Consumer Confidence retraced last week's gain, declining 1.0% but remaining above the long-run average by some margin.
- Financial conditions subindices were down with current financial conditions declining 0.9% and future financial conditions taking a bigger hit of 5.3%. This only took future financial conditions down to around the long-run average, however.
- Economic conditions were mixed, with current economic conditions falling 1.6% while future economic conditions gained 0.5%.
- The 'time to buy a household item' moved higher for the second week, gaining 2.9%. Four week moving average inflation expectations were stable at 4%.

#### **ANZ-Roy Morgan Consumer Confidence and inflation expectations**

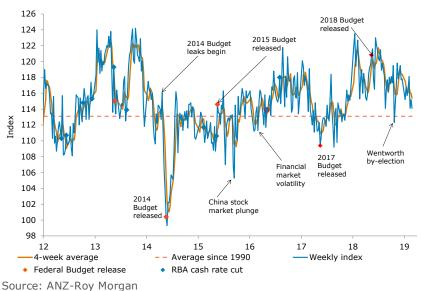
Last week (23–24 Feb)	Weekly change, %	Four-week average	Monthly average since 1990	Inflation expectations (four-week ma)	
114.1	-1.0%	115.4	113.1	4.0%	

Data collected last weekend (Saturday and Sunday), based on around 1,000 face-to-face interviews. Not seasonally adjusted. Further data history on page 6.

## ANZ's Head of Australian Economics, David Plank, commented:

"Confidence took a U-turn by falling 1.0% last week. The fall was somewhat surprising considering strong employment growth and reasonable wage data. The turn to a more negative outlook by one of the major Australian banks and news stories about a ban on Australian coal imports by Chinese port authorities that were then denied by authorities may have offset the positive economic data. Consumer confidence has effectively been in a holding pattern over the past three weeks, though the important thing to note is that it has remained above the long-run average."

#### Confidence down a notch





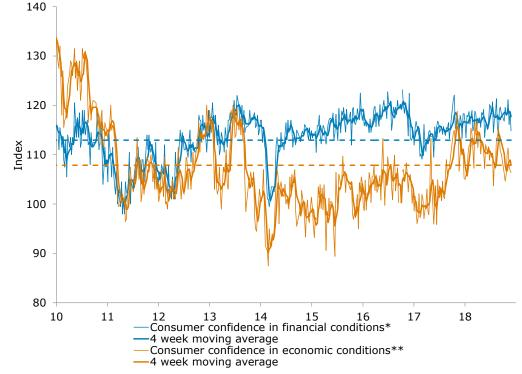
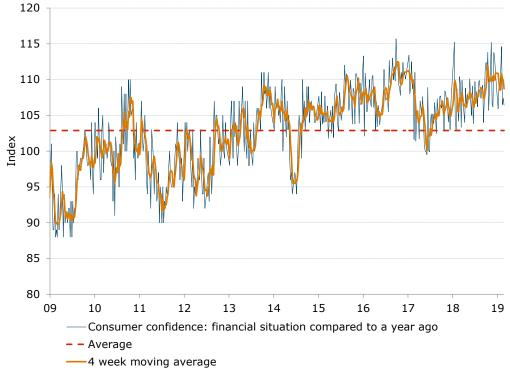


Figure 1. Financial and economic conditions fall in unison

Note: Financial conditions index is an average of 'financial situation compared to a year ago' and 'financial situation next year' sub-indices. Economic conditions index is an average of 'economic conditions in 12 months' and 'economic conditions in five years' sub-indices.



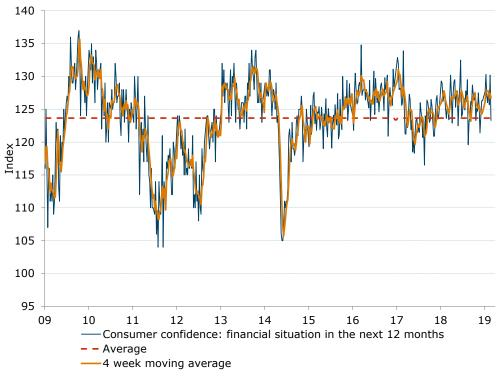


Source: ANZ-Roy Morgan

Source: ANZ-Roy Morgan

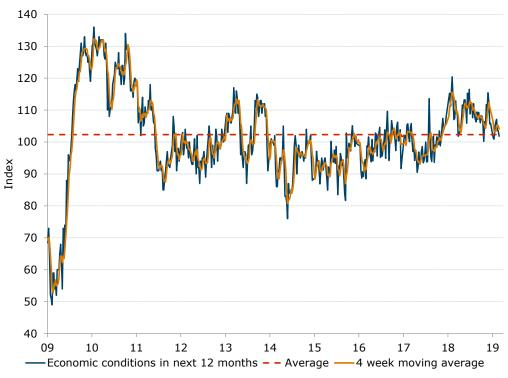






Source: ANZ-Roy Morgan





Source: ANZ-Roy Morgan



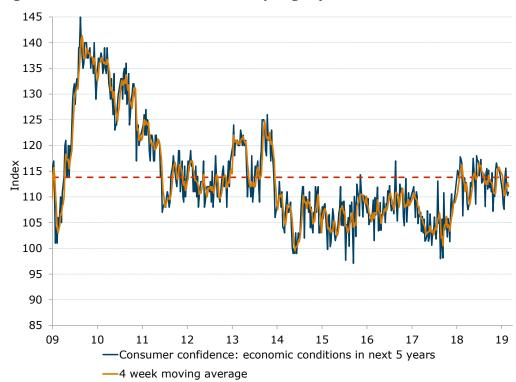
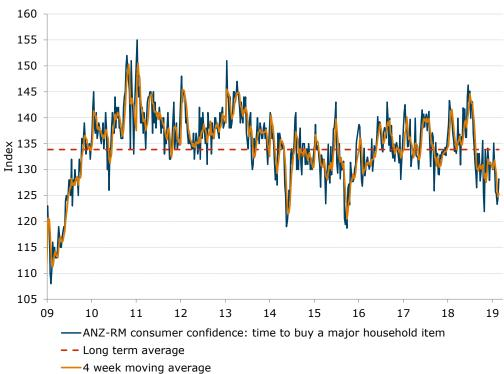


Figure 5. Future economic conditions up slightly

Source: ANZ-Roy Morgan

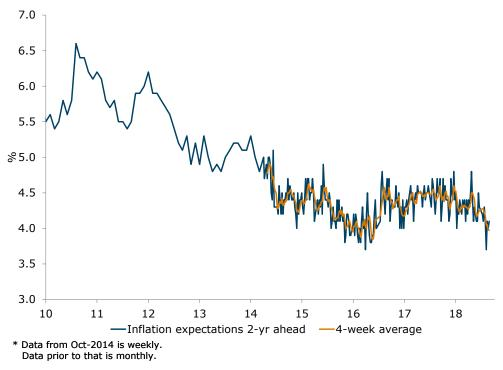




Source: ANZ-Roy Morgan







Source: ANZ-Roy Morgan



## Data table

Late week     4-week     5-marcela     2-prince     3-promotion     5-prince     5-marcela     5		Headline index			Subindicies				Inflation Expectations		
Avg since     -     1201     120     114     114     144     -       2013     nog     115     -     99     117     107     116     140     6.8       2014     nog     119     -     104     121     94     106     132     4.9       2014 avg     111     -     104     121     94     106     133     4.4       2015 avg     112     -     107     124     94     106     133     4.4       2016 avg     119     -     106     127     99     108     133     4.4       19/00r17     1150     114.7     106.5     124.5     107.4     108.6     132.9     4.5       26-4vor17     1158     1155     105.9     127.1     104.7     108.5     132.9     4.5       21-0ar.8     122.5     117.4     112.9     123.3     114.6     143.3     4.7       21-0ar.8     122.5     117.8     144.5 <t< td=""><td></td><td></td><td>4-week moving</td><td>situation compared to</td><td>situation</td><td>3. Economic conditions</td><td>Economic conditions next 5</td><td>buy a major household</td><td>expectations 2-year</td></t<>			4-week moving	situation compared to	situation	3. Economic conditions	Economic conditions next 5	buy a major household	expectations 2-year		
2011 avg 2012 avg     113 13     -     97     117     101     116     140     6.0       2013 avg 2013 vg     113     -     97     117     101     118     138     5.6       2013 vg     113     -     104     128     106     113     138     5.6       2015 vg     115     -     109     127     99     108     134     4.4       2016 vg     115     -     109     127     99     108     134     4.4       2017 vg     115     115.0     108     126     107     113     135     4.4       2018 vg     115     115.0     105.0     122.5     103.8     4.4       3-0ec-17     115.8     115.5     105.6     105.4     113.2     113.4     14.9     4.6       22-an-18     113.4     120.4     104.7     126.2     113.2     113.4     14.9     4.6       22-an-18     113.4     120.6     105.5     123.4		110		102	124	105		124			
2012 avg 2014 avg     113     -     99     118     97     113     128     5.6       2014 avg     111     -     104     121     94     106     132     4.9       2014 avg     111     -     104     121     94     106     132     4.9       2017 avg     114     -     105     124     100     105     134     4.4       2017 avg     114     -     105     124     100     105     134     4.4       2016 avg     114     104.5     1245     107.4     110.6     133.1     4.5       204mor 17     115.5     115.6     105.6     105.6     105.6     103.4     4.4       213-me18     122.7     117.4     112.9     122.3     113.2     114.6     143.3     4.7       213-me18     124.7     120.6     105.7     122.4     111.4     114.1     14.9     4.4       124-me18     115.5     115.6     107.7     105.5 <td></td> <td></td> <td>-</td> <td></td> <td></td> <td></td> <td></td> <td></td> <td>- 6.0</td>			-						- 6.0		
2014 avg 2015 avg     112     -     104     121     94     106     132     44       2015 avg 2016 avg     112     -     109     127     99     108     134     44       2017 avg 2016 avg     115     -     109     127     99     108     134     44       2017 avg 204 ovs17     115.0     114.7     1005.5     127.4     1006     133.8     44       204 ovs17     115.0     114.7     1005.5     123.8     107.0     133.8     44       3-Dec.17     115.0     115.0     100.7     124.1     100.1     110.6     132.7     4.5       17-Dec.17     115.3     115.6     100.7     124.1     100.1     111.6     133.3     44       21-Jan-18     119.4     120.4     100.7     124.1     100.1     113.5     133.3     44       21-Jan-18     119.4     120.6     105.5     113.2     113.3     141.3     44       21-Jan-18     119.4     100.7		113	-	99	118	97	113	138	5.8		
2015 avg 2016 avg     112     -     107     124     94     106     131     4.4       2017 avg     114     -     105     124     100     105     135     4.4       2017 avg     114     -     105     124.5     107.4     110.6     131.1     4.4       2017 avg     115.8     115.5     105.5     107.8     107.6     133.8     4.4       2-0ec-17     115.6     105.6     102.8     100.6     133.7     4.6       12-0ec-17     115.5     115.6     105.7     124.1     108.1     110.6     133.7     4.6       21-3en-18     123.5     105.6     107.7     124.5     115.6     117.8     141.3     4.4       4-4eb-18     119.4     120.4     104.7     125.2     113.2     113.3     114.9     4.6       21-3en-18     120.4     104.7     125.2     113.3     14.1     14.4     14.4       4-4eb-18     119.4     107.7     105.9     126.6 </td <td>-</td> <td></td> <td>-</td> <td></td> <td></td> <td></td> <td></td> <td></td> <td></td>	-		-								
2016 avg     115     -     109     127     99     108     134     4.1       2018 avg     119     -     108     124     109     113     135     4.4       2018 avg     119     -     108     124     100     115     135     4.4       2018 avg     116     114.3     1065     124.5     107.4     110.6     133.3     4.4       30ecr17     115.6     105.6     103.0     123.5     143.4     4.5       10-Decr17     115.6     105.6     105.7     124.1     108.1     116.6     132.4     4.5       12-Decr17     116.5     115.6     105.7     124.0     115.3     114.4     143.3     4.7       12-Decr17     115.6     105.7     125.0     115.3     114.4     143.3     4.7       12-Decr17     12.6     105.7     125.0     117.3     139.5     4.3       13-Decr17     12.0     105.3     135.4     4.3     4.4			-								
2017 avg     114     -     105     124     100     105     125     4.4       13 - Nov-17     116.4     114.3     106.5     124.5     107.4     110.6     133.1     4.6       13 - Nov-17     115.0     114.7     104.1     125.5     107.8     133.8     4.4       3 - Dec-17     115.5     115.6     105.7     123.5     109.7     133.8     4.5       3 - Dec-17     115.5     115.6     105.7     124.1     105.6     132.7     4.6       7 - Jan-18     122.5     119.3     115.2     129.0     115.3     114.6     143.3     4.7       21 - Jan-18     120.7     121.5     103.0     126.8     117.2     113.5     144.4     4.2       21 - Jan-18     119.7     119.3     116.5     115.6     1.6     114.8     114.7     114.4     4.2       13 - Har-18     115.5     115.0     105.0     115.2     115.3     14.4     4.5       14 - Har-18     116.0	-		-								
19-Rov-17     116.4     114.3     106.5     124.5     107.4     110.6     133.8     4.4       3-Dec.17     115.8     115.5     105.9     127.1     104.7     108.5     122.9     4.5       10-Dec.17     115.1     115.6     105.0     123.1     105.6     103.4     4.5       17-Dec.17     116.5     115.0     116.7     124.1     108.1     110.6     132.7     4.6       23-Jam.18     120.9     122.5     103.0     126.8     115.6     113.4     141.9     4.6       23-Jam.18     120.9     122.5     103.0     126.8     115.6     133.4     4.4       4-Feb-18     112.7     121.6     108.7     127.5     120.4     117.3     139.5     4.2       116-Fe-18     117.9     109.9     126.6     107.9     112.7     133.5     4.3       116-Fe-18     117.4     117.7     105.5     107.4     112.7     133.4     4.7       116-Fe-18     115.5     116.6			-								
26-Bor-17     115.0     114.7     104.1     126.5     103.8     10.7.0     13.8     4.4       10-Dec-17     115.1     115.5     105.9     127.1     104.7     108.5     102.9     4.5       10-Dec-17     115.1     115.5     105.7     124.1     108.1     110.6     112.7     4.5       11-Dec-17     115.5     105.7     124.1     108.1     114.6     132.7     4.5       12-Dec-17     115.4     114.7     106.5     115.7     124.6     114.7     144.6     132.7     4.5       12-Dec-17     112.4     104.7     126.8     115.6     117.8     141.4     4.6       21-Dec-18     115.9     127.6     105.9     125.2     113.2     116.5     125.6     4.7       11-Apr-18     115.0     116.0     104.1     125.8     133.1     4.7       12-Apr-18     116.0     117.7     106.5     127.2     102.5     107.5     134.8     4.7       11-Apr-18     116.5	-	119		108	126	109	113	135	4.4		
3-Dec-17 115.8 115.5 105.9 127.1 104.7 108.5 129.9 4.5 13-Oc-17 115.5 115.6 103.0 123.5 105.6 109.4 134.3 4.5 13-Oc-17 115.5 115.6 106.7 124.1 108.1 110.6 133.7 4.6 13-14-18 122.0 117.4 112.9 129.3 113.7 115.2 138.6 4.3 14-24-18 122.0 117.4 112.9 129.3 113.7 115.2 138.6 4.3 14-24-18 123.5 115.3 115.7 128.0 115.2 114.6 143.3 4.7 14-24-18 123.7 12.0 103.7 126.2 115.2 114.6 143.3 4.7 14-24-18 129.9 121.5 103.7 126.2 115.2 114.6 143.3 4.7 13-3-14.1 129.9 129.9 121.5 103.7 126.2 115.2 116.5 136.9 4.4 13-6-18 115.3 115.6 104.2 125.2 113.2 116.5 136.9 4.4 13-6-18 115.3 115.6 104.2 123.6 107.0 106.3 135.6 4.7 13-7-6-18 115.3 115.6 104.2 123.6 107.0 106.3 135.6 4.7 13-7-6-18 115.9 116.0 117.9 109.3 124.6 112.9 113.7 134.4 4.5 11-4-18 119.0 117.9 109.3 124.6 112.9 113.7 134.4 4.5 11-4-18 115.1 116.6 104.0 122.9 103.8 108.7 135.9 4.3 1-4-7-18 115.1 116.6 104.0 122.9 103.8 108.7 135.8 4.4 15-4-7-18 115.1 116.6 104.0 122.9 103.4 108.3 136.8 4.4 15-4-7-18 115.1 116.6 104.0 122.9 103.4 108.3 136.8 4.4 12-4-7-18 115.1 116.6 104.0 122.9 103.4 108.3 136.8 4.4 12-4-7-18 115.1 116.0 108.4 127.2 103.5 107.5 134.8 4.7 2-4-7-18 115.4 115.2 105.7 125.7 113.6 113.0 44.4 2-4-7-18 115.4 115.2 105.7 125.7 115.8 113.1 4.4 14-4-4 15-4-7-18 115.4 115.2 105.7 125.7 115.8 113.0 44.4 2-4-7-18 115.4 115.2 105.7 125.7 115.5 114.7 4 14.4 4.4 14.4 4.4 14.											
10-be:17     115.1     115.6     103.0     123.5     105.6     109.4     133.2     4.5       7-Jan-18     122.0     117.4     112.9     129.3     113.7     115.2     138.6     4.3       21-Jan-18     122.5     119.3     115.2     129.0     115.3     114.6     143.3     4.7       21-Jan-18     119.4     120.4     104.7     126.2     113.6     114.9     4.6       21-Jan-18     119.5     110.6     115.6     115.6     115.6     115.6     115.6     115.6     115.6     115.7     114.1     4.6       11-F6-18     115.5     115.6     105.9     125.2     113.2     115.5     13.5     4.5       11-F6-18     115.0     115.0     10.4     125.5     107.4     112.7     133.4     4.7       11-F6-18     115.0     115.0     105.1     120.2     112.4     133.1     4.7       11-F6-18     115.0     115.0     105.0     120.2     107.3     134.4											
17-Dec-17     116.5     115.6     106.7     124.1     108.1     110.6     137.7     4.6       14-Jan-18     122.0     115.3     114.6     143.3     4.7       21-Jan-18     119.4     112.0     103.0     126.8     115.6     117.8     144.3     4.4       21-Jan-18     112.7     121.6     106.0     127.2     120.4     117.3     139.5     4.2       116-6     117.3     139.5     4.2     116.6     117.3     139.5     4.2       116-6     117.9     119.6     104.2     123.6     107.0     106.3     135.6     4.7       25-Feb-16     117.9     109.3     124.6     112.9     113.7     134.4     4.5       11-Mar-18     115.0     117.9     109.3     124.6     109.2     112.8     134.2     4.1       25-Har-18     115.0     105.6     127.2     102.5     107.5     134.8     4.7       25-Har-18     115.0     105.6     127.2     103.5											
14-Jan-18     125.2     119.3     115.2     129.0     115.3     114.6     143.3     4.7       21-Jan-18     120.9     121.5     103.0     126.8     115.6     117.8     141.3     4.4       4Feb-18     112.7     121.6     106.7     127.5     120.4     117.3     139.5     4.2       11-Feb-18     115.5     115.6     104.0     123.2     116.5     138.9     4.4       13-Feb-18     115.0     107.0     106.3     135.6     4.7       24-Har-18     115.0     117.7     109.3     124.6     112.8     133.1     4.7       11-Har-18     115.5     115.6     105.6     120.2     103.4     108.3     136.8     4.7       25-Mar-18     115.6     105.6     127.2     102.5     107.5     134.8     4.7       22-Apr-18     115.4     116.0     108.8     127.2     107.4     128.8     136.3     4.4       12-Apr-18     115.4     116.5     10.7     127.3											
21-3e-18   114,4   120.4   120.5	7-Jan-18	122.0	117.4	112.9	129.3	113.7	115.2	138.6			
28-Jan-18     120.9     121.5     103.0     126.8     115.6     117.8     141.3     4.4       14-Feb-18     119.5     120.6     105.9     125.2     113.2     116.5     135.6     4.7       13-Feb-18     119.0     110.4     125.5     107.4     112.7     133.5     4.5       13-Mar-18     116.0     117.1     103.3     123.4     108.9     111.5     133.1     4.7       13-Mar-18     118.5     117.9     109.9     126.6     109.2     112.8     134.4     4.5       13-Mar-18     118.4     117.7     106.5     130.2     101.8     106.7     139.9     4.3       15-Apr-18     116.0     116.6     107.2     103.5     107.5     138.8     4.7       15-Apr-18     118.4     116.3     106.2     122.2     107.4     113.8     10.9     4.4       15-Apr-18     118.4     116.3     107.1     122.5     110.6     113.5     141.7     4.2       22-Apr-18											
4-Feb-18     122.7     121.6     106.7     127.5     120.4     117.3     139.5     4.2       13-Feb-18     115.5     110.6     106.5     125.2     113.2     116.5     135.6     4.7       13-Feb-18     117.9     117.9     109.3     122.6     117.7     133.5     4.5       1-Mar-18     116.0     117.7     100.3     122.4     108.9     111.5     133.1     4.7       13-Mar-18     115.5     116.6     106.5     102.2     102.8     108.7     139.9     4.3       1-Apr-18     115.1     116.6     106.0     122.9     102.4     108.3     136.8     4.4       13-Apr-18     116.0     116.6     102.2     107.4     112.8     130.9     4.6       14-Apr-18     115.4     116.4     116.5     115.4     141.4     4.4       13-Apr-18     116.6     100.1     122.5     110.5     113.5     141.7     4.2       2-Apr-18     115.4     145.1     14.1											
11-Feb-18     119.5     120.6     105.9     125.2     113.2     116.5     135.6     4.4       13-Feb-18     117.9     118.9     110.4     125.5     107.4     112.7     133.5     4.5       14-Mar-18     116.0     117.1     103.3     123.4     108.9     111.5     133.1     4.7       13-Mar-18     116.0     117.1     105.3     123.4     108.9     111.5     133.1     4.7       14-Ar-18     115.5     116.9     105.6     127.2     102.5     107.5     134.8     4.7       8-Apr-18     115.5     116.6     104.0     122.2     103.4     108.3     136.8     4.4       13-Apr-18     118.4     116.5     117.2     105.0     126.5     115.5     144.0     4.4       13-Apr-18     118.4     117.2     106.0     125.5     115.6     112.4     136.2     4.7       13-Apr-18     119.6     119.7     120.8     113.20     115.5     141.7     4.2											
18-Feb-18   115.3   119.6   104.2   123.6   107.0   106.3   135.6   4.7     4-Mar-18   119.0   117.9   109.3   124.6   112.7   133.5   4.5     11-Mar-18   116.0   117.1   103.3   123.4   108.9   111.5   133.1   4.7     18-Mar-18   115.5   116.5   107.6   100.2   101.8   108.7   139.9   4.3     1-Apr-18   115.5   116.6   106.5   122.2   103.4   108.3   136.6   4.4     15-Apr-18   116.0   116.6   106.2   122.2   103.4   108.3   136.6   4.4     22-Apr-18   119.2   117.2   108.0   122.5   111.6   112.8   136.3   4.4     13-Mar-18   120.6   119.5   107.1   122.3   110.6   113.5   141.9   4.4     13-Mar-18   120.6   119.5   107.1   122.5   110.5   113.6   144.1   1.9   4.4     13-Mar-18   121.4   113.5   141.9   4.4   1.1   1.1											
-Har-18     119.0     117.1     109.3     124.6     112.9     113.7     134.4     4.5       18-Mar-18     116.0     117.1     103.3     123.4     108.9     11.5     133.1     4.7       18-Mar-18     115.5     116.5     105.6     127.2     102.5     107.5     134.8     4.7       1-Apr-18     115.5     116.6     105.6     127.2     103.4     108.3     136.8     4.4       22-Apr-18     118.4     116.5     106.2     129.2     107.4     128.8     136.3     4.4       22-Apr-18     119.2     117.2     108.0     129.5     111.6     110.4     4.4       13-May-18     112.6     107.1     122.5     110.5     113.3     141.7     4.2       27-May-18     117.7     119.9     107.1     122.5     110.5     112.4     136.2     4.5       3-Jun-18     123.0     119.7     143.0     4.4     4.5     3.2     4.1       12-May-18     116.5     1											
11-Mar-18   116.0   117.1   103.3   123.4   108.9   111.5   133.1   4.7     15-Mar-18   117.4   117.9   106.5   130.2   101.8   103.4   134.2   4.1     15-Apr-18   115.5   116.9   105.6   127.2   103.4   108.3   136.8   4.7     8-Apr-18   115.1   116.0   104.0   122.9   103.4   109.3   130.9   4.6     22-Apr-18   118.4   116.0   106.2   129.2   107.4   112.0   135.1   4.4     6-May-18   119.2   110.6   108.0   129.5   111.6   113.0   135.1   4.4     13-May-18   120.6   110.1   127.3   113.20   117.5   138.1   4.1     20-May-18   121.6   120.3   100.1   127.8   113.20   117.5   138.1   4.1     16-May-18   121.4   120.3   105.1   124.4   136.2   4.7     3-May-18   123.0   119.7   124.5   113.20   117.0   143.4   4.4 <td< td=""><td></td><td></td><td></td><td></td><td></td><td></td><td></td><td></td><td></td></td<>											
18-Mar-18   117.4   109.9   1266   109.2   112.8   134.2   4.1     25-Mar-18   115.5   116.6   105.6   127.2   102.5   107.5   134.8   4.7     8-Apr-18   115.5   116.6   104.0   122.9   103.4   108.3   136.8   4.4     15-Apr-18   116.0   116.0   108.8   127.2   103.9   109.3   136.3   4.4     22-Apr-18   119.2   117.2   108.0   129.5   111.6   112.8   136.3   4.4     13-May-18   120.8   119.5   107.1   125.5   110.6   112.3   141.9   4.4     20-May-18   121.6   102.3   110.1   127.8   113.20   115.3   141.7   4.2     20-May-18   121.7   109.0   125.5   110.5   112.4   136.2   4.7     3-Jun-18   123.0   119.7   109.1   128.5   115.3   118.0   144.0   4.4     17-Jun-18   120.1   120.7   124.2   108.6   136.2   4.7     1											
25-Mar-18   117.4   117.7   106.5   130.2   101.8   108.7   139.9   4.3     3-Apr-18   115.5   116.6   104.0   122.9   103.4   108.3   136.8   4.4     35-Apr-18   115.1   116.6   104.0   122.9   103.4   108.3   130.9   4.6     22-Apr-18   118.4   116.3   106.2   129.2   107.4   112.8   136.3   4.4     29-Apr-18   119.5   107.1   125.3   110.6   113.3   141.9   4.4     13-May-18   120.6   118.3   107.1   122.5   110.6   113.3   141.7   4.2     27-May-18   121.6   120.3   110.1   127.8   113.20   115.5   112.4   136.2   4.7     3-Jun-18   116.5   119.7   109.1   122.5   105.9   108.6   136.2   4.5     10-Jun-18   121.4   120.8   114.7   144.0   4.4   4.7   1.2   118.0   144.0   4.4   1.2   111.7   145.0   4.5   4.5   4.5											
1-Apr-18     115.5     116.6     104.0     122.9     102.5     107.5     134.8     4.7       8-Apr-18     115.0     116.0     108.8     122.2     103.9     109.3     130.9     4.6       22-Apr-18     118.4     116.3     1062     129.2     107.4     112.8     136.3     4.4       23-Apr-18     119.2     117.2     108.0     129.5     111.6     112.0     135.1     4.4       13-May-18     120.8     119.5     107.1     125.3     110.5     113.3     141.7     4.2       27-May-18     121.6     120.3     110.1     127.5     113.20     115.5     114.7     4.2       20-May-18     121.7     119.2     105.0     126.5     105.9     108.6     136.2     4.7       3-Jun-18     122.1     119.8     103.8     132.5     110.9     117.0     146.3     4.8       4-Jun-18     121.4     120.7     109.7     124.2     108.8     114.1     15.5     133.1											
15-Apr-18   116.0   108.8   127.2   103.9   103.9   130.9   4.6     22-Apr-18   119.2   117.2   108.0   129.5   111.6   112.8   136.3   4.4     13-May-18   119.2   117.2   108.0   129.5   111.6   113.3   141.9   4.4     13-May-18   120.8   119.5   107.9   127.1   113.20   117.5   138.1   4.1     20-May-18   117.7   119.9   107.1   122.5   110.5   116.4   136.2   4.7     3-Jun-18   122.0   119.7   109.1   125.5   115.9   106.6   136.2   4.5     10-Jun-18   122.0   119.7   109.1   125.5   115.9   117.0   146.3   4.8     24-Jun-18   122.1   119.8   103.8   132.5   115.9   139.9   4.0     15-Jul-18   120.4   121.0   108.7   122.9   116.5   117.0   143.0   4.4     12-Jul-18   120.4   121.0   106.3   126.7   1111.9   117.3   143.2											
22-Apr-18   118.4   116.3   106.2   129.2   107.4   112.8   136.3   4.4     6-May-18   119.6   118.3   107.1   125.3   110.6   113.3   141.9   4.4     13-May-18   120.6   120.3   110.1   127.8   113.20   115.3   141.7   4.2     27-May-18   121.6   120.3   110.1   127.8   113.20   115.3   141.7   4.2     27-May-18   112.4   120.3   122.5   110.5   124.4   136.2   4.7     3-Jun-18   122.1   119.7   109.1   128.5   115.3   118.0   144.0   4.4     17-Jun-18   122.4   120.8   106.7   123.9   116.5   17.0   146.3   4.8     24-Jun-18   120.1   121.0   106.7   126.1   111.7   115.9   139.9   4.0     15-Jul-18   119.9   120.2   106.2   124.9   107.6   112.7   143.0   4.2     29-Jul-18   119.9   120.2   106.2   124.9   107.6   112.7											
29-App-18   119.2   117.2   108.0   129.5   111.6   112.0   135.1   4.4     13-Map-18   110.8   119.5   107.9   127.1   113.20   117.5   138.1   4.1     20-May-18   121.6   120.3   110.1   127.8   113.20   115.3   141.7   4.2     27-May-18   117.7   119.9   107.1   122.5   110.5   112.4   136.2   4.7     3-Jun-18   116.5   119.2   105.0   126.5   105.9   108.6   136.2   4.3     17-Jun-18   122.1   119.8   103.8   132.5   110.9   117.0   146.3   4.8     42-Jun-18   120.4   121.7   109.7   124.2   108.8   114.1   145.1   4.5     8-Jul-18   120.4   121.7   109.7   124.2   108.8   114.1   145.1   4.5     2-Jul-18   120.4   121.7   109.7   124.2   108.8   114.1   145.1   4.3     2-Jul-18   118.9   100.1   126.7   111.9   113.3   <											
6-May-18     119.6     118.3     107.1     125.3     110.6     113.3     141.9     4.4       20-May-18     121.6     120.3     110.1     127.8     113.20     117.5     138.1     4.1       20-May-18     117.7     119.9     107.1     122.5     110.5     112.4     136.2     4.7       3-Jun-18     116.5     119.2     105.0     126.5     105.9     108.6     136.2     4.5       10-Jun-18     122.1     119.7     109.1     128.5     110.9     117.0     146.3     4.8       24-Jun-18     122.1     120.8     106.7     123.9     116.5     114.1     145.1     4.5       8-Jul-18     120.1     121.0     106.7     126.1     111.7     143.0     4.2       22-Jul-18     119.8     120.2     106.2     124.9     107.6     112.7     143.0     4.2       22-Jul-18     119.8     120.1     109.3     113.5     133.1     4.4       24-Aug-18     114.1											
13-May-18   120.8   119.5   107.9   127.1   113.20   117.5   138.1   4.1     27-May-18   121.6   120.3   110.1   127.8   113.20   115.3   141.7   4.2     27-May-18   116.5   119.2   105.0   126.5   105.9   108.6   136.2   4.5     10-1un-18   122.0   119.7   109.1   128.5   115.3   118.0   144.0   4.4     17-1un-18   122.1   119.8   103.8   132.5   110.9   117.0   146.3   4.4     1-1u1-18   120.4   121.7   109.7   124.2   108.8   114.1   145.1   4.5     8-Jul-18   120.4   121.7   109.7   124.2   108.8   114.1   145.1   4.5     22-Jul-18   118.0   104.1   106.7   125.7   111.7   115.9   133.9   4.0     15-Jul-18   120.1   109.3   127.8   112.0   113.3   136.9   4.4     22-Jul-18   118.2   119.0   108.8   129.5   107.2   113.0											
27-Map-18   117.7   119.9   107.1   122.5   110.5   112.4   136.2   4.7     3-Jun-18   165.5   119.7   109.1   128.5   115.3   118.0   144.0   4.4     17-Jun-18   122.1   119.8   103.8   132.5   110.9   117.0   146.3   4.8     44-Jun-18   122.1   121.4   109.7   124.2   108.8   111.7   145.9   4.4     1-Jul-18   120.4   121.7   109.7   124.2   108.8   111.1   145.9   4.3     22-Jul-18   121.5   120.9   108.3   126.7   111.9   117.7   143.0   4.2     22-Jul-18   118.9   120.1   109.3   127.8   112.0   113.0   136.9   4.4     5-Aug-18   118.9   119.8   109.9   126.2   109.0   114.6   131.3   4.2     12-Aug-18   118.5   116.5   107.4   119.6   108.1   127.5   133.1   4.4     26-Aug-18   116.5   116.4   107.4   119.6   109.1 <t< td=""><td></td><td></td><td></td><td></td><td></td><td></td><td></td><td></td><td></td></t<>											
3-Jun-18     116.5     119.2     105.0     126.5     105.9     108.6     136.2     4.5       10-Jun-18     122.1     119.8     103.8     132.5     110.9     117.0     146.3     4.8       24-Jun-18     121.4     120.8     106.7     123.9     116.5     117.0     143.0     4.4       1-Jul-18     120.4     121.7     109.7     124.2     108.8     114.1     145.1     4.5       8-Jul-18     120.1     120.1     106.7     126.7     111.9     117.3     143.2     4.3       22-Jul-18     118.9     120.2     106.2     124.9     107.6     112.7     143.0     4.2       29-Jul-18     118.9     119.8     109.9     126.2     109.0     114.6     134.6     4.3       12-Aug-18     114.1     117.8     107.4     119.6     106.3     108.1     129.3     4.4       2-Aug-18     116.5     116.9     108.7     123.3     109.4     114.7     126.5     4.3 </td <td></td> <td></td> <td></td> <td></td> <td></td> <td></td> <td></td> <td></td> <td></td>											
10-Jun-18   123.0   119.7   109.1   128.5   115.3   118.0   144.0   4.4     17-Jun-18   121.4   120.8   106.7   123.9   116.5   117.0   146.3   4.8     24-Jun-18   121.4   120.4   121.7   109.7   124.2   108.8   114.1   145.1   4.5     8-Jul-18   120.4   121.7   109.7   126.1   111.7   115.9   139.9   4.0     15-Jul-18   120.5   120.9   108.3   126.7   111.7   115.9   139.9   4.0     22-Jul-18   118.9   120.2   106.2   124.9   107.6   112.7   143.0   4.2     22-Jul-18   118.9   109.9   126.2   109.0   114.6   134.6   4.3     12-Aug-18   118.1   107.4   119.6   106.1   129.3   4.4     26-Aug-18   116.5   116.9   108.7   123.3   109.4   114.7   126.5   4.3     25-Aug-18   116.1   104.0   126.2   109.3   1115.5   130.1   4.4 <td></td> <td></td> <td></td> <td></td> <td></td> <td></td> <td></td> <td></td> <td></td>											
17-Jun-18   122.1   119.8   103.8   132.5   110.9   117.0   146.3   4.8     24-Jun-18   121.4   120.8   106.7   123.9   116.5   117.0   143.0   4.4     8-Jul-18   120.1   121.0   106.7   124.2   108.8   114.1   145.1   4.5     8-Jul-18   121.5   120.9   108.3   126.7   111.9   117.3   143.2   4.3     22-Jul-18   118.9   120.1   109.3   127.8   112.0   113.0   136.9   4.4     5-Aug-18   118.9   119.8   109.9   126.2   109.0   114.6   134.6   4.3     12-Aug-18   116.5   116.9   108.7   123.3   109.4   114.2   131.3   4.2     13-Aug-18   116.1   108.7   123.3   109.4   114.7   126.5   4.3     2-Sep-18   117.7   116.6   109.2   123.6   107.1   115.5   133.1   4.4     3-Sep-18   117.7   117.3   117.6   117.3   13.4   4.2											
24-Jun-18   121.4   120.8   106.7   123.9   116.5   117.0   143.0   4.4     1-Juh-18   120.1   121.7   109.7   124.2   108.8   114.1   145.1   4.5     8-Juh-18   120.1   121.0   106.7   126.1   111.7   115.9   139.9   4.0     15-Juh-18   121.5   120.9   106.2   124.9   107.6   112.7   143.0   4.2     22-Juh-18   119.8   120.1   109.3   127.8   112.0   113.0   136.9   4.4     25-Aug-18   118.2   119.0   108.8   129.5   107.2   114.6   134.6   4.3     12-Aug-18   116.5   116.9   108.7   123.3   109.4   114.7   126.5   4.3     26-Aug-18   116.5   116.9   108.7   123.3   109.4   114.7   126.5   4.3     2-Sep-18   117.7   116.6   109.2   123.6   107.1   115.5   133.1   4.4     23-Sep-18   117.1   107.8   125.7   108.2   113.3 <t< td=""><td></td><td></td><td></td><td></td><td></td><td></td><td></td><td></td><td></td></t<>											
8-Jul-18     120.1     121.0     106.7     126.1     111.7     115.9     139.9     4.0       15-Jul-18     121.5     120.9     108.3     126.7     111.9     117.3     143.2     4.3       22-Jul-18     118.9     120.2     106.2     124.9     107.6     112.7     143.0     4.2       29-Jul-18     118.9     119.8     109.9     126.2     109.0     114.6     134.6     4.3       12-Aug-18     118.2     119.0     108.8     129.5     107.2     114.2     131.3     4.2       19-Aug-18     114.1     117.8     107.4     119.6     106.3     108.1     129.3     4.4       26-Aug-18     116.5     16.6     109.2     123.3     109.4     114.7     126.5     4.3       26-Aug-18     116.2     116.1     104.0     126.2     109.3     115.5     133.1     4.4       23-Sep-18     117.2     117.3     111.6     128.7     108.0     115.2     133.1     4.4											
15-Jul-18   121.5   120.9   108.3   126.7   111.9   117.3   143.2   4.3     22-Jul-18   118.9   120.1   109.3   127.8   112.0   113.0   136.9   4.4     5-Aug-18   118.9   119.8   109.9   126.2   109.0   114.6   134.6   4.3     12-Aug-18   114.1   117.8   107.4   119.6   106.3   108.1   129.3   4.4     26-Aug-18   116.5   116.9   108.7   123.3   109.4   114.7   126.5   4.3     2-Sep-18   117.7   116.6   109.2   123.6   107.1   115.5   133.1   4.4     2-Sep-18   117.7   110.6   128.7   108.0   115.2   133.1   4.4     2-Sep-18   117.2   117.3   111.6   128.7   108.0   111.8   127.8   4.2     23-Sep-18   118.0   113.8   127.6   105.9   111.8   127.8   4.2     144-0ct-18   119.5   118.0   113.8   127.6   115.5   133.1   4.4	1-Jul-18	120.4	121.7	109.7	124.2	108.8	114.1	145.1			
22-Jul-18   118.9   120.2   106.2   124.9   107.6   112.7   143.0   4.2     29-Jul-18   119.8   120.1   109.3   127.8   112.0   113.0   136.9   4.4     25-Aug-18   118.9   119.8   109.9   126.2   109.0   114.6   134.6   4.3     12-Aug-18   114.1   117.8   107.4   119.6   106.1   129.3   4.4     26-Aug-18   116.5   116.9   108.7   123.3   109.4   114.7   126.5   4.3     26-Aug-18   116.5   116.1   104.0   126.2   109.3   111.5   130.1   4.1     26-Sep-18   116.2   117.1   107.8   125.7   108.0   115.2   133.1   4.4     23-Sep-18   117.2   117.4   112.4   127.2   108.2   113.3   129.4   4.4     23-Sep-18   118.1   117.4   112.4   127.2   108.0   111.0   130.9   4.3     14-oct-18   117.3   117.7   110.2   126.4   108.0   111.0											
29-Jul-18119.8120.1109.3127.8112.0113.0136.94.45-Aug-18118.9119.8109.9126.2109.0114.6134.64.312-Aug-18118.2119.0108.8129.5107.2114.2131.34.219-Aug-18114.1117.8107.4119.6106.3108.1129.34.426-Aug-18116.5116.9108.7123.3109.4114.7126.54.32-Sep-18117.7116.6109.2123.6107.1115.5133.14.49-Sep-18118.0117.1107.8125.7108.0115.2133.14.423-Sep-18118.0117.1107.8125.7108.0115.2133.14.423-Sep-18118.1117.4112.4127.2108.2113.3129.44.430-Sep-18118.1117.4112.4127.2108.2113.3129.44.423-Sep-18118.1117.7110.2126.4108.0111.0130.94.314-Oct-18119.5118.0113.8127.6105.9114.7135.64.521-Oct-18112.3116.8105.7123.3100.2107.2125.04.828-Oct-18114.6115.9109.0125.2106.4110.1133.74.111-Nov-18117.8117.3116.6130.74.2115.9105.71											
5-Aug-18   118.9   119.8   109.9   126.2   109.0   114.6   134.6   4.3     12-Aug-18   118.1   117.0   108.8   129.5   107.2   114.2   131.3   4.2     19-Aug-18   114.1   117.8   107.4   119.6   106.3   108.1   129.3   4.4     26-Aug-18   116.5   116.9   108.7   123.3   109.4   114.7   126.5   4.3     2-Sep-18   116.2   116.1   104.0   126.2   109.3   111.5   130.1   4.4     23-Sep-18   117.7   110.7   127.7   108.0   115.2   133.1   4.4     23-Sep-18   117.3   117.6   128.7   108.0   113.3   129.4   4.4     7-Oct-18   117.3   117.7   110.2   126.4   108.0   111.0   130.9   4.3     21-Oct-18   119.5   118.0   113.8   127.6   105.9   114.7   135.6   4.5     21-Oct-18   119.5   118.0   115.2   123.3   100.2   107.2   125.0 <t< td=""><td></td><td></td><td></td><td></td><td></td><td></td><td></td><td></td><td></td></t<>											
12-Aug-18   118.2   119.0   108.8   129.5   107.2   114.2   131.3   4.2     19-Aug-18   114.1   117.8   107.4   119.6   106.3   108.1   129.3   4.4     26-Aug-18   116.5   116.9   108.7   123.3   109.4   114.7   126.5   4.3     2-Sep-18   117.7   116.6   109.2   123.6   107.1   115.5   133.1   4.4     2-Sep-18   116.2   116.1   104.0   126.2   109.3   111.5   130.1   4.1     16-Sep-18   118.0   117.1   107.8   125.7   108.0   115.2   133.1   4.4     23-Sep-18   117.3   117.4   112.4   127.2   108.0   111.0   130.9   4.3     14-Oct-18   119.5   118.0   113.8   127.6   105.9   114.7   135.6   4.5     21-Oct-18   112.3   116.8   105.7   125.2   106.4   110.5   121.9   4.4     4Nov-18   116.8   115.9   109.0   125.2   106.4 <td< td=""><td></td><td></td><td></td><td></td><td></td><td></td><td></td><td></td><td></td></td<>											
26-Aug-18116.5116.9108.7123.3109.4114.7126.54.32-Sep-18117.7116.6109.2123.6107.1115.5133.14.49-Sep-18116.2116.1104.0126.2109.3111.5130.14.116-Sep-18118.0117.1107.8125.7108.0115.2133.14.423-Sep-18117.2117.3111.6128.7106.0111.8127.84.230-Sep-18118.1117.4112.4127.2108.2113.3129.44.47-Oct-18117.3117.7110.2126.4108.0111.0130.94.314-Oct-18119.5118.0113.8127.6105.9114.7135.64.521-Oct-18112.3116.8105.7123.3100.2107.2125.04.828-Oct-18114.6115.9109.0125.2106.4110.5121.94.44-Nov-18117.8115.9115.2127.5111.7115.1129.54.318-Nov-18117.8117.3106.7125.2109.9116.6130.74.225-Nov-18118.6118.3106.2121.4115.4115.7134.14.12-Dec-18117.8118.4113.0126.3105.7115.6127.94.516-Dec-18117.7118.4113.0126.3105.7115.6131.44		118.2							4.2		
2-sep-18117.7116.6109.2123.6107.1115.5133.14.49-sep-18116.2116.1104.0126.2109.3111.5130.14.116-sep-18118.0117.1107.8125.7108.0115.2133.14.423-sep-18118.0117.1107.8125.7108.0115.2133.14.423-sep-18118.0117.1117.3111.6128.7106.0111.8127.84.230-sep-18118.1117.7110.2126.4108.0111.0130.94.314-Oct-18119.5118.0113.8127.6105.9114.7135.64.521-Oct-18112.3116.8105.7123.3100.2107.2125.04.828-Oct-18114.6115.9109.0125.2106.4110.5121.94.44-Nov-18116.8115.8110.9124.7104.4110.1133.74.111-Nov-18119.8115.9115.2127.5111.7115.1129.54.328-Nov-18118.6118.3106.2121.4115.4115.7134.14.12-Dec-18117.7118.4113.0126.3105.7115.6127.94.516-Dec-18117.7118.4110.7126.3105.9114.6131.44.36-Jan-19115.7116.4108.6127.7101.5111.01											
9-Sep-18   116.2   116.1   104.0   126.2   109.3   111.5   130.1   4.1     16-Sep-18   118.0   117.1   107.8   125.7   108.0   115.2   133.1   4.4     23-Sep-18   117.2   117.3   111.6   128.7   106.0   111.8   127.8   4.2     30-Sep-18   118.1   117.4   112.4   127.2   108.2   113.3   129.4   4.4     7-Oct-18   117.3   117.7   110.2   126.4   108.0   111.0   130.9   4.3     14-Oct-18   112.3   116.8   105.7   123.3   100.2   107.2   125.0   4.8     28-Oct-18   114.6   115.9   109.0   125.2   106.4   110.5   121.9   4.4     4-Nov-18   116.8   115.2   127.5   111.7   115.1   129.5   4.3     18-Nov-18   117.8   117.3   106.7   125.2   109.9   116.6   130.7   4.2     25-Nov-18   117.8   118.0   126.3   105.7   135.1   4.1											
16-Sep-18118.0117.1107.8125.7108.0115.2133.14.423-Sep-18117.2117.3111.6128.7106.0111.8127.84.230-Sep-18118.1117.4112.4127.2108.2113.3129.44.430-Sep-18118.1117.7110.2126.4108.0111.0130.94.314-Oct-18119.5118.0113.8127.6105.9114.7135.64.521-Oct-18112.3116.8105.7123.3100.2107.2125.04.828-Oct-18114.6115.9109.0125.2106.4110.5121.94.44-Nov-18116.8115.8110.9124.7104.4110.1133.74.111-Nov-18119.8115.9115.2127.5111.7115.1129.54.318-Nov-18117.8117.3106.7125.2109.9116.6130.74.22-Dec-18119.5118.9113.8124.2115.3131.64.19-Dec-18117.7118.4113.0126.3105.7115.6127.94.516-Dec-18117.8118.4110.7126.3105.9114.6131.44.320-Jan-19115.2117.6105.9127.7101.5111.0130.04.213-Jan-19116.8116.9108.9130.3100.9108.4135.14.1											
<b>30-Sep-18</b> 118.1117.4112.4127.2108.2113.3129.44.4 <b>7-Oct-18</b> 117.3117.7110.2126.4108.0111.0130.94.3 <b>14-Oct-18</b> 119.5118.0113.8127.6105.9114.7135.64.5 <b>21-Oct-18</b> 112.3116.8105.7123.3100.2107.2125.04.8 <b>28-Oct-18</b> 114.6115.9109.0125.2106.4110.5121.94.4 <b>4-Nov-18</b> 116.8115.8110.9124.7104.4110.1133.74.1 <b>11-Nov-18</b> 119.8115.9115.2127.5111.7115.1129.54.3 <b>25-Nov-18</b> 118.6118.3106.7125.2109.9116.6130.74.2 <b>25-Nov-18</b> 118.6118.3106.2121.4115.4115.7134.14.1 <b>2-Dec-18</b> 117.7118.4113.0126.3105.7115.6127.94.5 <b>16-Dec-18</b> 117.7118.4110.7126.3105.9114.6131.44.3 <b>20-Jan-19</b> 115.2117.6105.9127.7101.5111.0130.04.2 <b>13-Jan-19</b> 116.8116.9108.9130.3100.9108.4135.14.1 <b>20-Jan-19</b> 115.7116.4108.6127.2104.3107.6130.84.3 <b>27-Jan-19</b> 116.5116.1111.0126.0106.1<											
7-Oct-18117.3117.7110.2126.4108.0111.0130.94.314-Oct-18119.5118.0113.8127.6105.9114.7135.64.521-Oct-18112.3116.8105.7123.3100.2107.2125.04.828-Oct-18114.6115.9109.0125.2106.4110.5121.94.44-Nov-18119.8115.9115.2127.5111.7115.1129.54.318-Nov-18117.8117.3106.7125.2109.9116.6130.74.225-Nov-18118.6118.3106.2121.4115.4115.7134.14.12-Dec-18117.7118.4113.0126.3105.7115.6127.94.516-Dec-18117.7118.4110.7126.3105.9114.6131.44.320-Jan-19115.2117.6105.9127.7101.5111.0130.04.213-Jan-19116.8116.9108.9130.3100.9108.4135.14.120-Jan-19115.7116.4108.6127.2104.3107.6130.84.327-Jan-19116.5116.1111.0126.0106.1114.0125.74.13-Feb-19118.1116.8114.6127.7107.1115.6125.33.710-Feb-19118.1116.6107.4130.2103.5110.3124.6											
14-Oct-18119.5118.0113.8127.6105.9114.7135.64.521-Oct-18112.3116.8105.7123.3100.2107.2125.04.828-Oct-18114.6115.9109.0125.2106.4110.5121.94.44-Nov-18116.8115.9109.0124.7104.4110.1133.74.111-Nov-18119.8115.9115.2127.5111.7115.1129.54.318-Nov-18117.8117.3106.7125.2109.9116.6130.74.225-Nov-18118.6118.3106.2121.4115.4115.7134.14.12-Dec-18119.5118.9113.8124.2112.5115.3131.64.19-Dec-18117.7118.4113.0126.3105.7115.6127.94.516-Dec-18117.8118.4110.7126.3105.9114.6131.44.36-Jan-19115.2117.6105.9127.7101.5111.0130.04.213-Jan-19116.8116.9108.9130.3100.9108.4135.14.120-Jan-19115.7116.4108.6127.2104.3107.6130.84.327-Jan-19116.5116.1111.0126.0106.1114.0125.74.13-Feb-19118.1116.8114.6127.7107.1115.6125.33											
21-Oct-18112.3116.8105.7123.3100.2107.2125.04.828-Oct-18114.6115.9109.0125.2106.4110.5121.94.44-Nov-18116.8115.8110.9124.7104.4110.1133.74.111-Nov-18119.8115.9115.2127.5111.7115.1129.54.318-Nov-18117.8117.3106.7125.2109.9116.6130.74.225-Nov-18118.6118.3106.2121.4115.4115.7134.14.12-Dec-18117.7118.4113.0126.3105.7115.6127.94.516-Dec-18117.8118.4110.7126.3105.9114.6131.44.36-Jan-19115.2117.6105.9127.7101.5111.0130.04.213-Jan-19116.8116.9108.9130.3100.9108.4135.14.120-Jan-19115.7116.4108.6127.2104.3107.6130.84.327-Jan-19116.5116.1111.0126.0106.1114.0125.74.127-Jan-19116.5116.1110.6127.7107.1115.6125.33.710-Feb-19118.1116.8114.6127.7107.1115.6125.33.710-Feb-19118.1116.5125.7103.7110.3124.64.0											
28-Oct-18114.6115.9109.0125.2106.4110.5121.94.44-Nov-18116.8115.8110.9124.7104.4110.1133.74.111-Nov-18119.8115.9115.2127.5111.7115.1129.54.318-Nov-18117.8117.3106.7125.2109.9116.6130.74.225-Nov-18118.6118.3106.2121.4115.4115.7134.14.12-Dec-18117.7118.4113.0126.3105.7115.6127.94.516-Dec-18117.8118.4110.7126.3105.9114.6131.44.36-Jan-19115.2117.6105.9127.7101.5111.0130.04.213-Jan-19116.8116.9108.9130.3100.9108.4135.14.120-Jan-19115.7116.4108.6127.2104.3107.6130.84.327-Jan-19116.5116.1111.0126.0106.1114.0125.74.13-Feb-19118.1116.8114.6127.7107.1115.6125.33.710-Feb-19118.1116.8114.6127.7107.1115.6125.33.710-Feb-19115.2116.0107.4130.2103.5110.3124.64.024-Feb-19115.2116.0107.4130.2103.5110.3124.6											
11-Nov-18119.8115.9115.2127.5111.7115.1129.54.318-Nov-18117.8117.3106.7125.2109.9116.6130.74.225-Nov-18118.6118.3106.2121.4115.4115.7134.14.12-Dec-18119.5118.9113.8124.2112.5115.3131.64.19-Dec-18117.7118.4113.0126.3105.7115.6127.94.516-Dec-18117.8118.4110.7126.3105.9111.0130.04.213-Jan-19115.2117.6105.9127.7101.5111.0130.04.220-Jan-19115.7116.4108.6127.2104.3107.6130.84.327-Jan-19116.5116.1111.0126.0106.1114.0125.74.13-Feb-19118.1116.8114.6127.7107.1115.6125.33.710-Feb-19118.1116.8114.6127.7103.7111.2123.34.117-Feb-19115.2116.0107.4130.2103.5110.3124.64.024-Feb-19114.1115.4106.4123.3101.8110.9128.24.1											
18-Nov-18   117.8   117.3   106.7   125.2   109.9   116.6   130.7   4.2     25-Nov-18   118.6   118.3   106.2   121.4   115.4   115.7   134.1   4.1     2-Dec-18   119.5   118.9   113.8   124.2   112.5   115.3   131.6   4.1     9-Dec-18   117.7   118.4   110.7   126.3   105.7   115.6   127.9   4.5     16-Dec-18   117.8   118.4   110.7   126.3   105.9   114.6   131.4   4.3     6-Jan-19   115.2   117.6   105.9   127.7   101.5   111.0   130.0   4.2     13-Jan-19   116.8   116.9   108.9   130.3   100.9   108.4   135.1   4.1     20-Jan-19   115.7   116.4   108.6   127.2   104.3   107.6   130.8   4.3     27-Jan-19   116.5   116.1   111.0   126.0   106.1   114.0   125.7   4.1     3-Feb-19   118.1   116.8   114.6   127.7   107.1 <td< td=""><td></td><td></td><td></td><td></td><td></td><td></td><td></td><td></td><td></td></td<>											
25-Nov-18118.6118.3106.2121.4115.4115.7134.14.12-Dec-18119.5118.9113.8124.2112.5115.3131.64.19-Dec-18117.7118.4113.0126.3105.7115.6127.94.516-Dec-18117.8118.4110.7126.3105.9114.6131.44.36-Jan-19115.2117.6105.9127.7101.5111.0130.04.213-Jan-19116.8116.9108.9130.3100.9108.4135.14.120-Jan-19116.5116.1111.0126.0106.1114.0125.74.127-Jan-19116.5116.1110.6127.7107.1115.6125.33.710-Feb-19118.1116.8114.6127.7107.1115.6125.33.710-Feb-19115.2116.0107.4130.2103.5110.3124.64.024-Feb-19114.1115.4106.4123.3101.8110.9128.24.1											
2-Dec-18119.5118.9113.8124.2112.5115.3131.64.19-Dec-18117.7118.4113.0126.3105.7115.6127.94.516-Dec-18117.8118.4110.7126.3105.9114.6131.44.36-Jan-19115.2117.6105.9127.7101.5111.0130.04.213-Jan-19116.8116.9108.9130.3100.9108.4135.14.120-Jan-19115.7116.4108.6127.2104.3107.6130.84.327-Jan-19116.5116.1111.0126.0106.1114.0125.74.13-Feb-19118.1116.8114.6127.7107.1115.6125.33.710-Feb-19118.1116.1106.5125.7103.7111.2123.34.117-Feb-19115.2116.0107.4130.2103.5110.3124.64.024-Feb-19114.1115.4106.4123.3101.8110.9128.24.1											
9-Dec-18   117.7   118.4   113.0   126.3   105.7   115.6   127.9   4.5     16-Dec-18   117.8   118.4   110.7   126.3   105.9   114.6   131.4   4.3     6-Jan-19   115.2   117.6   105.9   127.7   101.5   111.0   130.0   4.2     13-Jan-19   116.8   116.9   108.9   130.3   100.9   108.4   135.1   4.1     20-Jan-19   115.7   116.4   108.6   127.2   104.3   107.6   130.8   4.3     27-Jan-19   116.5   116.1   111.0   126.0   106.1   114.0   125.7   4.1     3-Feb-19   118.1   116.8   114.6   127.7   107.1   115.6   125.3   3.7     10-Feb-19   118.1   106.5   125.7   103.7   111.2   123.3   4.1     17-Feb-19   115.2   116.0   107.4   130.2   103.5   110.3   124.6   4.0     24-Feb-19   114.1   115.4   106.4   123.3   101.8   110.9 <t< td=""><td></td><td></td><td></td><td></td><td></td><td></td><td></td><td></td><td></td></t<>											
16-Dec-18117.8118.4110.7126.3105.9114.6131.44.36-Jan-19115.2117.6105.9127.7101.5111.0130.04.213-Jan-19116.8116.9108.9130.3100.9108.4135.14.120-Jan-19115.7116.4108.6127.2104.3107.6130.84.327-Jan-19116.5116.1111.0126.0106.1114.0125.74.13-Feb-19118.1116.8114.6127.7107.1115.6125.33.710-Feb-19114.1116.1106.5125.7103.7111.2123.34.117-Feb-19115.2116.0107.4130.2103.5110.3124.64.024-Feb-19114.1115.4106.4123.3101.8110.9128.24.1											
13-Jan-19116.8116.9108.9130.3100.9108.4135.14.120-Jan-19115.7116.4108.6127.2104.3107.6130.84.327-Jan-19116.5116.1111.0126.0106.1114.0125.74.13-Feb-19118.1116.8114.6127.7107.1115.6125.33.710-Feb-19114.1116.1106.5125.7103.7111.2123.34.117-Feb-19115.2116.0107.4130.2103.5110.3124.64.024-Feb-19114.1115.4106.4123.3101.8110.9128.24.1	16-Dec-18	117.8	118.4	110.7	126.3	105.9	114.6	131.4			
20-Jan-19115.7116.4108.6127.2104.3107.6130.84.327-Jan-19116.5116.1111.0126.0106.1114.0125.74.13-Feb-19118.1116.8114.6127.7107.1115.6125.33.710-Feb-19114.1116.1106.5125.7103.7111.2123.34.117-Feb-19115.2116.0107.4130.2103.5110.3124.64.024-Feb-19114.1115.4106.4123.3101.8110.9128.24.1											
27-Jan-19116.5116.1111.0126.0106.1114.0125.74.13-Feb-19118.1116.8114.6127.7107.1115.6125.33.710-Feb-19114.1116.1106.5125.7103.7111.2123.34.117-Feb-19115.2116.0107.4130.2103.5110.3124.64.024-Feb-19114.1115.4106.4123.3101.8110.9128.24.1											
3-Feb-19118.1116.8114.6127.7107.1115.6125.33.710-Feb-19114.1116.1106.5125.7103.7111.2123.34.117-Feb-19115.2116.0107.4130.2103.5110.3124.64.024-Feb-19114.1115.4106.4123.3101.8110.9128.24.1											
10-Feb-19114.1116.1106.5125.7103.7111.2123.34.117-Feb-19115.2116.0107.4130.2103.5110.3124.64.024-Feb-19114.1115.4106.4123.3101.8110.9128.24.1											
<b>24-Feb-19</b> 114.1 115.4 106.4 123.3 101.8 110.9 128.2 4.1	10-Feb-19	114.1	116.1	106.5	125.7	103.7	111.2	123.3			
				100.4	123.3	101.8	110.9	120.2	4.1		

#### Table 1. ANZ-Roy Morgan Australian Consumer Confidence

Source: ANZ-Roy Morgan



#### [23 January 2019]

This document is intended for ANZ's Institutional, Markets and Private Banking clients. It should not be forwarded, copied or distributed. The information in this document is general in nature, and does not constitute personal financial product advice or take into account your objectives, financial situation or needs.

This document may be restricted by law in certain jurisdictions. Persons who receive this document must inform themselves about and observe all relevant restrictions.

**Disclaimer for all jurisdictions:** This document is prepared by Australia and New Zealand Banking Group Limited (ABN11 005 357 522) (**ANZ**). It is distributed in your country/region by ANZ or (if stated below) its subsidiary or branch (each, an **Affiliate**).

This document is distributed on the basis that it is only for the information of the specified recipient or permitted user of the relevant website (**recipients**).

This document is solely for informational purposes and nothing contained within is intended to be an invitation, solicitation or offer by ANZ to sell, or buy, receive or provide any product or service, or to participate in a particular trading strategy.

Distribution of this document to you is only as may be permissible by the laws of your jurisdiction, and is not directed to or intended for distribution or use by recipients resident or located in jurisdictions where its use or distribution would be contrary to those laws or regulations, or in jurisdictions where ANZ would be subject to additional licensing or registration requirements. Further, the products and services mentioned in this document may not be available in all countries.

ANZ in no way provides any financial, legal, taxation or investment advice to you in connection with any product or service discussed in this document. Before making any investment decision, recipients should seek independent financial, legal, tax and other relevant advice having regard to their particular circumstances.

Whilst care has been taken in the preparation of this document and the information contained within is believed to be accurate, ANZ does not represent or warrant the accuracy or completeness of the information, except with respect to information concerning ANZ. Further, ANZ does not accept any responsibility to inform you of any matter that subsequently comes to its notice, which may affect the accuracy of the information in this document.

Preparation of this document and the opinions expressed in it may involve material elements of subjective judgement and analysis. Unless specifically stated otherwise: they are current on the date of this document and are subject to change without notice; and, all price information is indicative only. Any opinions expressed in this document are subject to change at any time without notice.

ANZ does not guarantee the performance of any product mentioned in this document. All investments entail a risk and may result in both profits and losses. Past performance is not necessarily an indicator of future performance. The products and services described in this document may not be suitable for all investors, and transacting in these products or services may be considered risky.

ANZ expressly disclaims any responsibility and shall not be liable for any loss, damage, claim, liability, proceedings, cost or expense (**Liability**) arising directly or indirectly and whether in tort (including negligence), contract, equity or otherwise out of or in connection with this document to the extent permissible under relevant law. Please note, the contents of this document have not been reviewed by any regulatory body or authority in any jurisdiction.

ANZ and its Affiliates may have an interest in the subject matter of this document. They may receive fees from customers for dealing in the products or services described in this document, and their staff and introducers of business may share in such fees or remuneration that may be influenced by total sales, at all times received and/or apportioned in accordance with local regulatory requirements. Further, they or their customers may have or have had interests or long or short positions in the products or services described in this document, and may at any time make purchases and/or sales in them as principal or agent, as well as act (or have acted) as a market maker in such products. This document is published in accordance with ANZ's policies on conflicts of interest and ANZ maintains appropriate information barriers to control the flow of information between businesses within it and its Affiliates. Your ANZ point of contact can assist with any questions about this document including for further information on these disclosures of interest.

**Australia.** ANZ holds an Australian Financial Services licence no. 234527. For a copy of ANZ's Financial Services Guide please <u>click</u> <u>here</u> or request from your ANZ point of contact.

Brazil, Brunei, India, Japan, Kuwait, Malaysia, Switzerland, Taiwan. This document is distributed in each of these jurisdictions by ANZ on a cross-border basis.

**Cambodia.** This document is distributed in Cambodia by ANZ Royal Bank (Cambodia) Limited (**ANZ Royal Bank**). The recipient acknowledges that although ANZ Royal Bank is a subsidiary of ANZ, it is a separate entity to ANZ and the obligations of ANZ Royal Bank do not constitute deposits or other liabilities of ANZ and ANZ is not required to meet the obligations of ANZ Royal Bank.

**European Economic Area (EEA):** *United Kingdom.* ANZ is authorised in the United Kingdom by the Prudential Regulation Authority (**PRA**) and is subject to regulation by the Financial Conduct Authority (**FCA**) and limited regulation by the PRA. Details about the extent of our regulation by the PRA are available from us on request. This document is distributed in the United Kingdom by Australia and New Zealand Banking Group Limited ANZ solely for the information of persons who would come within the FCA definition of "eligible counterparty" or "professional client". It is not intended for and must not be distributed to any person who would come within the FCA definition of "retail client". Nothing here excludes or restricts any duty or liability to a customer which ANZ may have under the UK Financial Services and Markets Act 2000 or under the regulatory system as defined in the Rules of the Prudential Regulation Authority (**PRA**) and the FCA. ANZ is authorised in the United Kingdom by the PRA and is subject to regulation by the FCA and limited regulation by the PRA. Details about the extent of our regulation by the PRA are available from us on request.

**Fiji.** For Fiji regulatory purposes, this document and any views and recommendations are not to be deemed as investment advice. Fiji investors must seek licensed professional advice should they wish to make any investment in relation to this document.

**Hong Kong.** This publication is issued or distributed in Hong Kong by the Hong Kong branch of ANZ, which is registered at the Hong Kong Monetary Authority to conduct Type 1 (dealing in securities), Type 4 (advising on securities) and Type 6 (advising on corporate finance) regulated activities. The contents of this publication have not been reviewed by any regulatory authority in Hong Kong.

India. If this document is received in India, only you (the specified recipient) may print it provided that before doing so, you specify on it your name and place of printing.



**Myanmar.** This publication is intended to be general and part of ANZ's customer service and marketing activities when implementing its functions as a licensed bank. This publication is not Securities Investment Advice (as that term is defined in the Myanmar Securities Transaction Law 2013).

**New Zealand.** This document is intended to be of a general nature, does not take your financial situation or goals into account, and is not a personalised adviser service under the Financial Advisers Act 2008 (**FAA**). When distributed by ANZ in New Zealand, this document is intended only for "wholesale" clients as defined in the FAA.

**Oman.** ANZ neither has a registered business presence nor a representative office in Oman and does not undertake banking business or provide financial services in Oman. Consequently ANZ is not regulated by either the Central Bank of Oman or Oman's Capital Market Authority. The information contained in this document is for discussion purposes only and neither constitutes an offer of securities in Oman as contemplated by the Commercial Companies Law of Oman (Royal Decree 4/74) or the Capital Market Law of Oman (Royal Decree 80/98), nor does it constitute an offer to sell, or the solicitation of any offer to buy non-Omani securities in Oman as contemplated by Article 139 of the Executive Regulations to the Capital Market Law (issued vide CMA Decision 1/2009). ANZ does not solicit business in Oman and the only circumstances in which ANZ sends information or material describing financial products or financial services to recipients in Oman, is where such information or material has been requested from ANZ and the recipient understands, acknowledges and agrees that this document has not been approved by the CBO, the CMA or any other regulatory bod y or authority in Oman. ANZ does not market, offer, sell or distribute any financial or investment products or services in Oman and no subscription to any securities, products or financial services may or will be consummated within Oman. Nothing contained in this document is intended to constitute Omani investment, legal, tax, accounting or other professional advice.

**People's Republic of China (PRC)**. This document may be distributed by either ANZ or Australia and New Zealand Bank (China) Company Limited (**ANZ China**). Recipients must comply with all applicable laws and regulations of PRC, including any prohibitions on speculative transactions and CNY/CNH arbitrage trading. If this document is distributed by ANZ or an Affiliate (other than ANZ China), the following statement and the text below is applicable: No action has been taken by ANZ or any affiliate which would permit a public offering of any products or services of such an entity or distribution or re-distribution of this document in the PRC. Accordingly, the products and services of such entities are not being offered or sold within the PRC by means of this document or any other document. This document may not be distributed, re-distributed or published in the PRC, except under circumstances that will result in compliance with any applicable laws and regulations. If and when the material accompanying this document relates to the products and/or services of ANZ China, the following statement and the text below is applicable: This document is distributed by ANZ China in the Mainland of the PRC.

#### Qatar. This document has not been, and will not be:

• lodged or registered with, or reviewed or approved by, the Qatar Central Bank (**QCB**), the Qatar Financial Centre (**QFC**) Authority, QFC Regulatory Authority or any other authority in the State of Qatar (**Qatar**); or

• authorised or licensed for distribution in Qatar,

and the information contained in this document does not, and is not intended to, constitute a public offer or other invitation in respect of securities in Qatar or the QFC. The financial products or services described in this document have not been, and will not be:

- registered with the QCB, QFC Authority, QFC Regulatory Authority or any other governmental authority in Qatar; or
- authorised or licensed for offering, marketing, issue or sale, directly or indirectly, in Qatar.

Accordingly, the financial products or services described in this document are not being, and will not be, offered, issued or sold in Qatar, and this document is not being, and will not be, distributed in Qatar. The offering, marketing, issue and sale of the financial products or services described in this document and distribution of this document is being made in, and is subject to the laws, regulations and rules of, jurisdictions outside of Qatar and the QFC. Recipients of this document must abide by this restriction and not distribute this document in breach of this restriction. This document is being sent/issued to a limited number of institutional and/or sophisticated investors (i) upon their request and confirmation that they understand the statements above; and (ii) on the condition that it will not be provided to any person other than the original recipient, and is not for general circulation and may not be reproduced or used for any other purpose.

**Singapore.** This document is distributed in Singapore by the Singapore branch of ANZ solely for the information of "accredited investors", "expert investors" or (as the case may be) "institutional investors" (each term as defined in the Securities and Futures Act Cap. 289 of Singapore). ANZ is licensed in Singapore under the Banking Act Cap. 19 of Singapore and is exempted from holding a financial adviser's licence under Section 23(1)(a) of the Financial Advisers Act Cap. 100 of Singapore.

**United Arab Emirates (UAE).** This document is distributed in the UAE or the Dubai International Financial Centre (**DIFC**) (as applicable) by ANZ. This document does not, and is not intended to constitute: (a) an offer of securities anywhere in the UAE; (b) the carrying on or engagement in banking, financial and/or investment consultation business in the UAE under the rules and regulations made by the Central Bank of the UAE, the Emirates Securities and Commodities Authority or the UAE Ministry of Economy; (c) an offer of securities within the meaning of the Dubai International Financial Centre Markets Law (DIFCML) No. 12 of 2004; and (d) a financial promotion, as defined under the DIFCML No. 1 of 200. ANZ DIFC Branch is regulated by the Dubai Financial Services Authority (**DFSA**). ANZ DIFC Branch is regulated by the Dubai Financial Services Authority (**DFSA**). The financial products or services described in this document are only available to persons who qualify as "Professional Clients" or "Market Counterparty" in accordance with the provisions of the DFSA rules. In addition, ANZ has a representative office (**ANZ Representative Office**) in Abu Dhabi regulated by the Central Bank of the UAE. The ANZ Representative Office is not permitted by the Central Bank of the UAE to provide any banking services to clients in the UAE.

**United States.** Except where this is a FX- related document, this document is distributed in the United States by ANZ Securities, Inc. (**ANZ SI**) which is a member of the Financial Regulatory Authority (**FINRA**) (www.finra.org) and registered with the SEC. ANZSI's address is 277 Park Avenue, 31st Floor, New York, NY 10172, USA (Tel: +1 212 801 9160 Fax: +1 212 801 9163). ANZSI accepts responsibility for its content. Information on any securities referred to in this document may be obtained from ANZSI upon request. This document or material is intended for institutional use only – not retail. If you are an institutional customer wishing to effect transactions in any securities referred to in this document you must contact ANZSI, not its affiliates. ANZSI is authorised as a broker-dealer only for institutional customers, not for US Persons (as "US person" is defined in Regulation S under the US Securities Act of 1933, as amended) who are individuals. If you have registered to use this website or have otherwise received this document and are a US Person who is an individual: to avoid loss, you should cease to use this website by unsubscribing or should notify the sender and you should not act on the contents of this document in any way. Non-U.S. analysts: Non-U.S. analysts may not be associated persons of ANZSI and therefore may not be subject to FINRA Rule 2242 restrictions on communications with the subject company, public appearances and trading securities held by the analysts. Where this is an FX-related document, it is distributed in the United States by ANZ States by 30. 1963).

Vietnam. This document is distributed in Vietnam by ANZ or ANZ Bank (Vietnam) Limited, a subsidiary of ANZ.