

# ANZ-ROY MORGAN AUSTRALIAN CONSUMER CONFIDENCE MEDIA RELEASE

#### 22 AUGUST 2017

#### **CONTACT**

research@anz.com

Mustafa Arif Junior Economist +91 80 6795 3801 Mustafa.Arif@anz.com

David Plank Head of Australian Economics

+61 2 8037 0029 David.Plank@anz.com

You can find the ANZ-Roy Morgan Consumer Confidence series on Bloomberg:

AU: ALLX AUANZ <GO>
NZ: ALLX NZANZ <GO>

Previous ANZ-Roy Morgan Consumer Confidence reports for Australia and other countries can be accessed on ANZ Live.

Follow us on Twitter @ANZ Research

#### **CONFIDENCE: THIRD STRAIGHT FALL**

- ANZ-Roy Morgan Australian Consumer Confidence fell 2.2% last week, bringing the index down to 109.2 from a high of 118.4 only three weeks earlier. The fall in sentiment was broad based, with four out of five subindices posting declines.
- Households' views towards current financial conditions slipped 2.1% last week following a 2.0% fall previously. Views towards future financial conditions fell a solid 5.3%, more than reversing the prior week's 1.9% rise. While sentiment towards current financial conditions remains elevated in level terms, views towards future financial conditions have slipped well below their long term average.
- Consumers' views towards current economic conditions fell 1.5% last week the third straight weekly fall. Sentiment around future economic conditions fell a sharp 6.8% last week. While views towards economic conditions have been quite volatile recently, the index is now close to its lowest on record.
- Inflation expectations edged up to 4.5% on a four-week moving average basis, with the weekly value coming in at 4.4%.

### ANZ'S HEAD OF AUSTRALIAN ECONOMICS, DAVID PLANK, COMMENTED:

"The fall in consumer confidence over the last three weeks has been both sharp and broadly based. Despite another solid labour report last week, headline confidence and in particular sentiment around personal finances, appear to be faltering. This is likely to be reflecting households' concerns around lacklustre wage growth along with seemingly ever-rising energy costs. The current controversy surrounding dual-citizenship in Parliament may have also weighed on sentiment, especially views about future economic conditions. Overall consumer confidence is at its lowest since mid-2015.

Last week's wage report showed a disappointing deceleration in private-sector wage growth. Though the larger-than-usual minimum wage hike will boost reported wage growth in Q3, we believe that any increase further out is only likely to be gradual, given the level of spare capacity in the labour market.

Overall, despite a strong labour market and robust business conditions, we believe that any recovery in consumer confidence is likely to be capped until households experience a material acceleration in wage growth."

Figure 1. Weekly ANZ-Roy Morgan consumer confidence and inflation expectations

Last week (19-20 August)	Weekly change, %	4-week average	Monthly average since 1990	Inflation expectations (4-week ma)
109.2	-2.2%	113.3	112.9	4.5%

Data collected last weekend (Saturday and Sunday), based on around 1,000 face-to-face interviews. Not seasonally adjusted. Further data history on page 5.

Figure 2. Consumer confidence has fallen in August

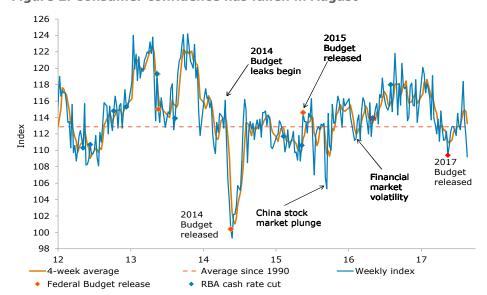
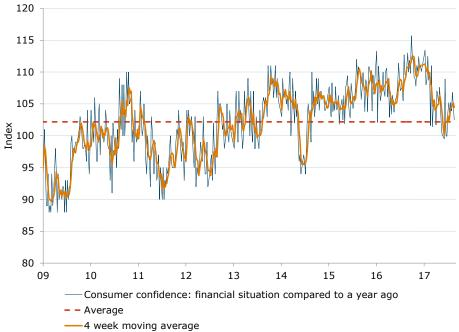
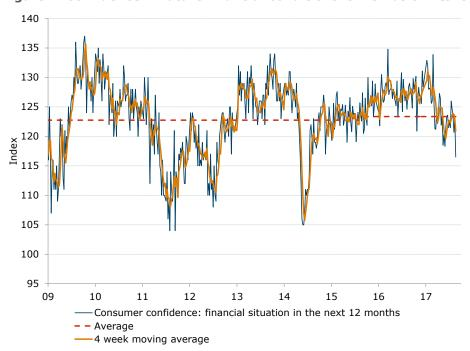


Figure 3. Confidence in current financial conditions is falling back toward average



Source: ANZ-Roy Morgan

Figure 4. Confidence in future financial conditions is well below its long term average



Index -Economic conditions in next 12 months - - Average --- 4 week moving average

Figure 5. Sentiment around current economic conditions fell 2.1%

Source: ANZ-Roy Morgan

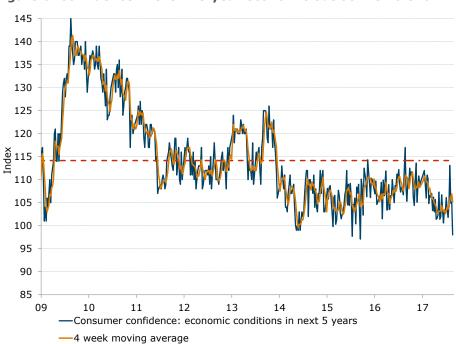
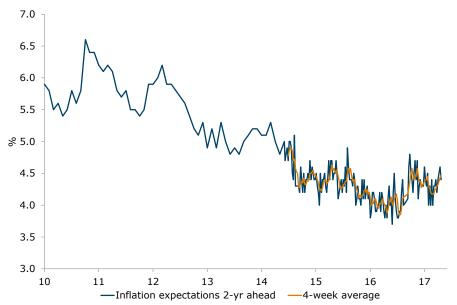


Figure 6. Confidence in the five-year economic outlook fell 6.8%

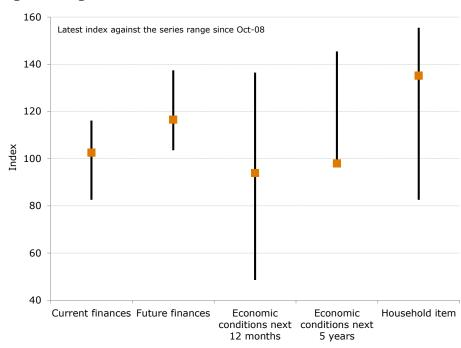
Figure 7. Four-week moving average inflation expectations edged up to 4.5%



\* Data from Oct-2014 is weekly. Data prior to that is monthly.

Source: ANZ-Roy Morgan

Figure 8. Signs of broad based weakness in sentiment



140
120
120
100
100
100
10 11
12 13 14 15 16 17

Confidence in financial conditions (4 week ma)
Confidence in economic conditions (4 week ma)
- Average
- Average
- Average

Figure 9. Both economic and financial conditions are heading down in August

Note: Financial conditions index is an average of 'financial situation compared to a year ago' and 'financial situation next year' sub-indices. Economic conditions index is an average of 'economic conditions in 12 months' and 'economic conditions in 5 years' sub-indices.

**Table 1. Consumer confidence** 

	Table 1.			ildelice					
Aug   128			4-week moving	situation compared to	situation	conditions	Economic conditions next 5	buy a major household	expectations 2-year
2011 awg   124		116		102	124	105		125	
2012 avg   114			-						5.7
2014 avg 119 - 104 128 106 118 119 5.0 2016 avg 115 - 109 127 99 108 134 4.4 2016 avg 115 - 109 127 99 108 134 4.1 2016 avg 115 - 109 127 99 108 134 4.1 2016 avg 115 - 109 127 99 108 134 4.1 2016 avg 115 - 109 127 99 108 134 4.1 2016 avg 115 - 109 127 99 108 134 4.1 2016 avg 115 - 109 127 99 108 134 4.1 2016 avg 115 - 109 127 99 108 134 4.1 2016 avg 115 - 109 127 99 108 134 4.1 2016 avg 115 - 109 127 99 108 134 4.1 2016 avg 115 - 109 127 99 108 134 4.1 2016 avg 115 - 109 127 99 108 134 4.1 2017 avg 115 110.2 2016 avg 115 - 109 127 99 108 134 4.1 2017 avg 115 110.2 2016 avg 115 110.2 2017 avg 110.2 2017 avg 115 110.2 2017 avg 110.2 2017 avg 115 110.2 2017 avg 115 110.2 2017 avg 115 110.2 2	2011 avg	114		97	117	101	116	140	6.0
2015 avg 112 - 104 121 94 106 132 49 2016 avg 113 - 109 127 98 108 131 44 2016 avg 115 - 109 127 98 108 131 44 21 2016 avg 115 - 109 127 98 108 138 7 43 2016 avg 115 - 109 127 98 108 138 7 43 2016 avg 115 - 109 127 98 108 138 7 43 2016 avg 115 155 101 115 115 115 101 121 121 121 121 121 121 121 121 121			-						
2-1			-						
3-lan-16 116.3 115.2 113.3 124.0 98.0 106.9 138.7 4.3 17.3 17.3 17.3 17.3 17.3 17.3 17.3 17									
10-Jan-16   114-1   115-5   102-1   121-8   98.6   109.7   138-3   4.5   17-Jan-16   112-2   114-8   110-9   127-6   91-2   104-6   131-9   4.4   4.5   131-1   112-2   114-8   110-5   127-5   91-7   105-8   126-8   4.1   7-7eb-16   111-2   114-7   110-5   127-5   90.7   105-8   126-8   4.1   112-1   112-1   112-1   107-7   126-1   99.2   105-8   126-8   4.1   126-9-16   113-6   112-1   110-7   126-1   99.3   107-0   134-1   4.1   121-1   112-1   11	2016 avg	115	-	109	127	99	108	134	4.1
17-3m-16   1132   114-8   1199   127-6   912   104-6   131-9   4.4									
24-3n-16 111.2 111.2 112.7 108.5 127.5 80.7 105.1 127.6 4.0  31-3n-16 111.2 111.2 112.7 108.5 127.5 80.7 105.8 126.8 4.1  7-Feb-16 111.3 112.6 110.0 128.6 89.1 105.8 126.8 4.1  11.4 112.6 110.0 128.6 89.1 105.8 126.8 4.1  12.8 Feb-16 111.3 112.6 110.0 128.6 89.1 105.8 128.8 4.1  12.8 Feb-16 111.3 112.7 107.0 129.1 88.5 101.5 130.4 4.0  6-Ma-16 111.3 112.7 107.0 129.1 88.5 101.5 130.4 4.0  12.8 Feb-16 111.3 112.7 107.0 129.1 88.5 101.5 130.4 4.0  12.8 Feb-16 111.3 112.7 107.0 129.1 88.5 101.5 130.4 4.0  12.8 Feb-16 111.4 112.5 106.2 127.9 88.8 101.5 130.5 130.7 4.4  12.8 Feb-16 111.5 115.4 106.1 112.6 127.8 98.8 101.5 130.5 130.7 4.4  12.8 Feb-16 111.5 115.4 106.1 112.6 127.8 98.8 101.5 130.5 130.7 4.4  12.8 Feb-16 111.5 115.4 106.1 112.6 127.8 95.5 111.9 130.1 4.1  13.4 Feb-16 113.9 113.0 102.9 128.8 91.8 103.5 130.0 4.2  13.4 Feb-16 113.9 113.4 106.4 126.8 98.1 105.5 130.1 4.1  13.4 13.5 115.1 130.1 130.8 122.0 99.1 103.5 130.0 4.2  12.4 Feb-16 113.9 113.4 106.4 126.8 98.1 105.5 132.7 3.8  8-Ma-16 113.9 113.4 106.4 126.8 98.1 105.5 132.7 3.8  8-Ma-16 113.9 113.4 106.4 126.8 98.1 105.5 132.7 3.8  8-Ma-16 113.9 113.4 106.6 126.0 106.0 130.5 132.7 3.8  8-Ma-16 113.9 113.4 106.6 126.0 106.0 130.0 130.5 131.0 4.2  12.2 Feb-16 113.9 113.8 105.6 126.0 106.0 130.0 130.5 4.1  12.3 Feb-16 113.9 113.8 105.6 126.0 106.0 130.0 130.5 4.1  12.3 Feb-16 113.9 113.8 115.5 106.3 126.4 100.4 107.6 130.0 4.2  12.3 Feb-16 113.5 115.7 116.7 105.8 122.3 95.6 105.0 136.5 4.1  12.3 Feb-16 115.5 116.6 105.8 122.3 95.6 105.0 136.5 4.1  12.3 Feb-16 115.5 116.6 115.5 106.3 126.4 100.3 106.7 140.2 3.9  12.3 Feb-16 115.5 116.6 115.5 106.3 126.4 100.3 106.7 140.2 3.9  12.3 Feb-16 115.5 115.7 107.1 120.4 107.1 120.4 107.1 120.4 107.1 130.0 4.2  12.3 Feb-16 115.5 115.4 105.5 105.5 120.0 100.1 100.5 133.0 4.2  12.3 Feb-16 115.5 115.4 105.5 105.5 120.0 100.1 100.4 133.0 4.2  12.4 Feb-16 115.5 115.4 105.5 105.5 120.0 100.1 100.4 133.0 4.2  12.4 Feb-16 115.5 115.4 105.5 105.5 120.0 100.1 100.4 133.0 4.2  12.4 Feb-16 115.5 115.4 105.5 105.5 120.0 10									
7-Feb-16 111.4 112.6 106.4 125.8 89.2 105.3 130.3 4.3 14-Feb-18 113.6 112.1 107.7 126.1 91.3 13.0 107.0 131.8 4.1 128-Feb-16 111.3 112.7 107.0 125.1 88.5 101.5 131.0 4.2 128-Feb-16 111.3 112.7 107.0 125.1 88.5 101.5 131.7 4.4 13-Mar-16 116.4 114.6 110.6 127.8 88.5 101.5 131.7 4.4 13-Mar-16 116.4 114.6 110.6 127.8 10.1 10.1 13.4 11.1 13.7 10.2 13-Mar-16 116.0 116.4 110.6 127.8 10.1 10.1 10.1 13.4 11.1 13.7 10.2 13-Mar-16 116.0 116.4 110.6 127.8 10.1 10.1 10.8 10.1 13.1 14.4 1.1 13.4 11.1 13.5 10.6 127.8 10.1 10.1 10.8 11.1 13.4 11.	24-Jan-16	112.2	114.0	108.6	130.5	88.7	105.1		4.0
14-feb-16 113-6 113-7 113-5 110-7 126-1 93-3 107-0 134-1 4.1 24-feb-16 111-3 112-5 110-0 128-6 94-5 100-8 130-4 128-8 4.1 26-feb-16 111-3 112-5 110-0 128-6 94-5 100-8 130-4 128-8 4.1 26-feb-16 111-3 112-5 110-0 128-6 94-5 100-8 130-4 4.0 26-feb-16 111-4 112-5 110-6 127-1 98-8 100-5 130-4 4.0 26-feb-16 111-4 112-5 110-6 127-1 101-6 109-4 131-2 4.4 21-feb-16 116-0 114-6 110-6 127-1 101-6 109-4 131-2 4.4 21-feb-16 116-0 114-6 110-6 127-1 101-6 109-4 131-2 4.4 21-feb-16 116-0 114-6 110-6 127-1 101-6 109-4 131-2 4.4 21-feb-16 116-0 114-6 110-6 127-1 101-6 109-4 131-2 4.4 21-feb-16 113-1 113-1 113-1 106-1 127-8 96-5 111-9 101-1									
28-Feb-16 111.3 112.5 106.2 127.9 88.5 101.5 130.4 4.0 6-Mar-16 116.4 110.5 106.2 127.9 98.8 100.9 131.7 4.4 13-Mar-16 116.6 114.2 110.2 134.8 98.4 100.5 133.7 4.4 13-Mar-16 116.6 114.2 115.4 106.1 127.8 98.8 100.9 133.7 4.4 13-Mar-16 115.4 116.5 116.9 127.8 96.5 111.9 130.1 4.1 3-Apr-16 113.4 115.1 108.9 128.0 95.7 103.4 130.8 4.2 10-Apr-16 113.4 115.1 113.9 113.8 106.9 128.0 95.7 103.4 130.8 4.2 17-Apr-16 115.7 113.9 113.8 106.9 128.0 95.7 103.4 130.8 4.2 17-Apr-16 115.7 113.9 113.4 106.9 126.0 127.8 98.8 100.5 133.0 4.3 17-Apr-16 115.7 113.9 113.4 106.9 126.0 126.0 100.8 100.9 133.0 4.1 17-Apr-16 115.7 113.9 113.4 106.9 126.0 126.0 100.8 100.9 133.0 4.1 18-Mar-16 113.9 113.7 103.7 103.7 125.2 106.0 103.1 103.1 133.0 4.2 18-Mar-16 115.1 113.7 103.7 103.7 125.2 102.8 110.0 133.7 4.2 12-Mar-16 115.1 113.7 103.7 103.7 125.2 102.8 110.0 133.7 4.2 12-Mar-16 115.1 113.7 103.7 103.7 125.2 102.8 110.0 133.7 4.2 12-Mar-16 115.1 115.7 103.7 103.7 125.2 102.8 110.0 133.7 4.2 12-Mar-16 115.8 115.2 106.3 126.4 102.3 102.4 107.6 134.0 4.2 12-Mar-16 115.8 115.7 103.7 103.7 125.2 103.9 109.5 134.6 139.0 12.0 12.0 12.0 12.0 12.0 12.0 12.0 12									
G-Man-16   114.8   113.5   106.2   127.9   98.8   109.9   131.7   4.4									
20-Mar-16   114.0   114.5   115.4   106.1   127.8   96.5   111.9   130.1   4.1									
27-Ma-16									
3-Ap-16 113.4 115.1 108.9 128.0 95.7 103.4 130.8 4.2 10-Ap-16 115.8 113.9 106.9 128.8 93.8 103.5 131.0 4.3 117-Ap-16 115.8 113.9 106.9 128.8 93.8 103.5 1315.0 4.1 117-Ap-16 115.8 113.9 113.4 106.4 126.8 100.8 108.3 108.5 135.5 4.1 12.4 13.4 13.4 13.4 13.4 13.4 13.4 13.4 13									
17-Ap-16   115.8   113.9   105.9   126.4   100.8   108.9   135.9   4.1									
24-Ap-16   111.7   113.2   103.4   106.4   126.8   94.1   103.5   129.7   4.2									
8-May-16 113.9 113.8 105.6 126.0 96.9 106.5 134.6 3.9 15-May-16 115.1 113.7 103.7 125.2 102.8 110.0 133.7 4.2 12-May-16 115.7 114.7 105.1 103.7 125.2 102.8 110.0 133.7 4.2 12-May-16 115.7 114.7 105.1 105.8 123.3 95.6 105.0 136.5 4.2 12-May-16 115.8 115.5 108.8 123.3 95.6 105.0 136.5 4.2 12-May-16 115.8 115.5 108.1 12.8 112.8 112.8 112.8 112.8 112.8 112.8 12.8	24-Apr-16	111.7	113.2	103.4	128.0	94.1	103.5	129.7	4.2
15-May-16 115.1 113.7 103.7 125.2 102.8 110.0 133.7 4.2 29-May-16 115.2 114.5 105.8 129.4 102.4 107.6 105.0 133.7 4.2 29-May-16 115.2 114.5 105.8 123.3 95.6 105.0 136.5 4.1 15.2 114.5 105.8 123.3 95.6 105.0 136.5 4.1 15.3 115.4 115.5 105.8 123.3 95.6 105.0 136.5 4.1 15.3 115.4 115.5 105.8 123.3 95.6 105.0 136.5 4.1 15.3 115.4 115.5 105.8 123.3 105.6 105.0 136.5 4.1 15.5 115.5 115.5 115.5 115.5 115.5 115.5 115.5 115.5 115.5 115.5 115.6 115.5 115.7 107.4 129.7 95.6 109.2 110.3 139.0 4.0 15.3-16 115.8 117.0 107.1 124.2 99.7 112.2 135.6 4.2 10.3-16 115.5 115.7 107.4 129.7 95.6 109.2 133.9 133.4 4.2 17.3-16 114.9 115.7 107.6 127.4 195.7 95.6 109.2 133.9 133.4 4.2 17.3-16 114.9 115.7 107.6 127.4 195.7 95.6 109.2 133.9 133.4 4.2 17.3-16 114.7 115.8 105.5 126.0 100.1 100.1 100.3 133.4 4.2 17.3-16 114.7 115.8 105.5 126.0 100.1 100.7 13.1 100.3 133.4 4.2 17.3-16 114.7 115.8 109.6 124.6 94.9 106.7 137.6 13.8 14.4-16.5 115.5 115.5 115.5 126.0 100.1 116.5 105.5 126.7 104.0 111.6 136.1 13.0 12.0 12.4 12.4 12.4 12.4 12.4 12.4 12.4 12.4									
29-May-16	15-May-16	115.1	113.7	103.7	125.2	102.8	110.0	133.7	4.2
5-1.m1-6									
19-Jun-16		116.8				102.3		140.2	3.9
26-Ju-16									
10-10-16									
17-Jul-16 114.9 115.7 107.6 127.4 98.6 107.3 133.4 4.2  24-Jul-16 118.0 115.9 112.7 127.6 103.8 107.8 138.1 3.9  7-Aug-16 114.7 115.8 109.6 124.6 94.9 106.7 137.6 3.8  14-Aug-16 117.6 115.5 109.5 126.7 104.0 111.6 136.1 3.9  14-Aug-16 121.8 118.0 110.9 128.5 109.6 117.0 143.0 3.8  12-Aug-16 118.4 118.1 113.0 129.0 101.9 108.1 140.0 3.8  12-Aug-16 118.4 118.1 113.0 129.0 101.9 108.1 140.1 4.1  4-Sep-16 118.5 116.6 109.8 124.8 100.7 108.6 130.7 4.3  13-Sep-16 115.5 116.6 109.8 124.8 100.7 108.6 133.5 3.7  2-Oct-16 117.9 118.0 112.6 128.0 104.5 110.9 133.3 4.2  2-Oct-16 117.5 117.9 118.0 112.6 128.0 104.5 110.9 133.3 4.2  16-Oct-16 117.8 118.5 109.2 130.2 103.3 111.6 134.9 4.1  13-Oct-16 117.8 118.5 109.2 130.2 103.3 111.6 134.9 4.1  13-Oct-16 117.8 118.5 109.1 126.9 109.9 100.5 106.1 131.6 3.9  30-Oct-16 117.1 115.8 107.9 110.1 126.8 106.2 113.6 133.5 3.8  13-Nov-16 118.2 115.9 110.1 126.8 106.2 113.6 133.5 3.8  13-Nov-16 118.2 115.9 110.1 126.8 106.2 113.6 133.5 3.8  13-Nov-16 118.1 115.9 110.1 126.8 106.2 113.6 134.3 3.9  30-Oct-16 117.9 118.0 110.1 126.8 106.2 113.6 134.3 3.9  30-Oct-16 117.9 118.0 110.1 126.8 106.2 113.6 134.3 3.9  30-Oct-16 117.9 118.0 110.1 126.8 106.2 113.6 134.3 3.9  30-Oct-16 117.9 118.0 110.1 126.8 106.2 113.6 134.3 3.9  30-Oct-16 117.9 118.0 110.1 126.8 106.2 113.6 134.3 3.9  30-Oct-16 117.9 118.1 115.9 110.1 126.8 106.2 113.6 134.3 3.9  30-Oct-16 117.9 118.1 115.9 110.1 126.8 106.2 113.6 134.3 3.9  30-Oct-16 113.6 115.5 106.4 106.9 113.4 132.9 102.0 113.3 141.0 4.1  13-Nov-16 118.4 115.7 110.1 126.8 106.2 113.6 134.3 3.9  30-Oct-16 117.9 117.5 108.8 126.1 0.0 10.1 104.8 133.3 4.2  13-Nov-16 118.4 115.7 110.1 110.1 126.8 106.2 113.6 134.3 3.9  30-Oct-16 113.1 11.9 110.1 126.8 106.2 113.3 104.4 134.6 4.4  4.1 1-Oct-16 113.4 115.9 110.1 126.8 106.2 113.3 104.4 134.5 4.2  4.2 1-Oct-16 113.6 115.5 10.1 115.9 110.1 126.8 10.1 115.9 10.3 10.4 133.3 4.3  3.9 10.0 10.0 10.0 10.0 10.0 10.0 10.0 10									
24-Ju-16 115.5 115.4 105.5 126.0 100.1 108.4 137.3 4.1 31-Ju-16 118.0 115.9 112.7 127.6 103.8 107.8 138.1 3.9 7-Aug-16 114.7 115.8 109.6 124.6 94.9 106.7 137.6 138.1 3.9 7-Aug-16 117.6 116.5 109.5 126.7 104.0 111.6 136.1 4.0 21-Aug-16 121.8 118.0 110.9 128.5 109.6 117.0 143.0 3.8 22-Aug-16 121.8 118.0 110.0 129.0 101.9 108.2 140.1 4.1 4-Sep-16 118.4 118.1 113.0 129.0 101.9 108.2 140.1 4.1 4-Sep-16 118.1 118.0 110.0 127.5 94.2 105.3 134.7 4.3 11-Sep-16 118.1 115.5 116.6 109.8 127.1 101.8 110.8 113.5 3.4 4.0 118-Sep-16 115.5 116.6 109.8 127.1 101.8 110.7 108.6 133.5 4.1 18-Sep-16 117.9 118.0 11.2 128.0 10.7 108.6 133.5 3.7 7. 2-Oct-16 117.9 118.0 11.2 128.0 10.7 108.6 133.3 4.1 18-Sep-16 117.9 118.0 11.2 128.0 10.7 108.6 133.3 4.1 18-Oct-16 117.5 117.9 111.9 128.9 10.2 111.7 132.2 4.5 18-Oct-16 117.8 118.5 109.2 130.2 103.3 111.6 134.9 4.1 23-Oct-16 117.8 118.5 110.7 109.0 120.9 100.5 106.1 131.6 3.9 3-Oct-16 114.1 115.8 107.8 126.1 97.3 104.4 134.6 3.8 6-Nov-16 118.2 115.9 110.1 128.3 104.9 109.8 135.2 3.8 13-Nov-16 118.2 115.9 110.1 128.8 100.3 105.1 131.6 33.9 3.9 20-Nov-16 115.4 116.7 110.7 126.8 106.2 113.6 133.3 3.9 20-Nov-16 115.4 116.7 110.7 126.8 106.2 113.6 133.3 3.9 20-Nov-16 115.4 116.7 110.7 126.8 106.2 113.6 133.3 3.9 20-Nov-16 115.4 116.7 110.7 125.6 10.1 0.108.4 131.3 4.2 4-Dec-16 118.6 116.9 110.9 131.1 103.9 110.8 136.6 4.4 4-Dec-16 118.6 115.9 110.1 128.8 120.0 100.5 106.1 133.6 13.3 4.2 4-Dec-16 118.6 115.9 110.1 126.8 106.2 113.6 133.3 4.2 4-Dec-16 118.6 115.9 110.1 126.8 106.2 113.6 133.3 4.2 4-Dec-16 118.6 115.9 110.1 126.8 106.2 113.6 133.3 4.2 4-Dec-16 118.6 115.9 110.1 126.8 106.2 113.6 133.3 4.2 4-Dec-16 118.6 115.9 110.1 126.8 106.2 113.6 133.3 4.2 4-Dec-16 118.6 115.9 110.1 126.8 106.2 113.6 133.3 4.2 4-Dec-16 118.6 115.9 110.1 126.8 106.2 113.6 133.3 4.2 4-Dec-16 118.6 115.9 110.1 126.8 106.2 133.4 4.4 4-Dec-16 118.6 115.9 113.4 115.9 108.8 120.0 10.0 109.3 133.3 4.2 4-Dec-16 13.4 115.9 113.1 110.1 133.9 104.5 106.6 133.9 4.8 4-Dec-16 113.4 115.7 110.1 125.6 10.0 10.0 109.3 133.3 4.2									
7-Aug-16 114,7 115,8 109.6 124.6 94.9 106.7 137.6 3.8 14-Aug-16 117.6 116.5 109.5 126.7 104.0 111.6 136.1 4.0 121-Aug-16 117.8 118.0 110.9 128.5 109.6 117.0 143.0 3.8 128-Aug-16 118.4 118.1 113.0 129.0 101.9 108.2 140.1 4.1 4.1 4.5-ep-16 118.1 118.0 110.0 127.5 94.2 105.3 134.7 4.3 115.5 116.6 109.8 124.8 100.7 108.6 133.5 4.1 115.5 116.6 109.8 124.8 100.7 108.6 133.5 4.1 115.5 116.6 109.8 124.8 100.7 108.6 133.5 4.1 115.5 116.6 109.8 124.8 100.7 108.6 133.5 4.1 115.5 116.6 117.1 115.7 129.8 106.7 112.5 138.5 3.7 12-0-ct-16 117.5 117.9 118.0 112.6 128.0 104.5 110.9 133.3 4.2 4.5 16-0-ct-16 117.8 118.5 109.2 130.2 103.3 111.6 134.9 4.1 122.2 4.5 16-0-ct-16 117.8 118.5 109.2 130.2 103.3 111.6 134.9 4.1 132.2 4.5 16-0-ct-16 113.6 115.5 116.7 109.0 120.9 100.5 106.1 131.6 3.9 30-0-ct-16 114.1 115.8 107.8 126.1 97.3 104.4 134.6 3.8 6-Nov-16 118.8 115.8 111.0 128.3 104.9 109.8 135.2 3.8 13-Nov-16 118.2 115.9 110.1 126.8 106.2 113.6 134.3 3.9 120-Nov-16 115.5 116.4 112.4 126.8 100.3 105.1 132.9 3.9 12.7 Nov-16 115.5 116.9 110.3 131.1 103.9 130.4 131.3 4.2 14.0 11.5 13.4 116.7 110.7 125.6 101.0 108.4 131.3 4.2 14.0 11.5 115.9 110.1 128.4 10.1 10.9 128.3 104.9 109.8 135.2 3.8 13-Nov-16 115.5 116.9 110.3 131.1 103.9 110.8 136.6 4.4 11.0 11.5 11.5 11.5 11.5 11.5 11.5 11.5			115.4	105.5	126.0	100.1	108.4	137.3	
13-Aug-16 117.6 118.5 109.5 126.7 104.0 111.6 136.1 4.0 121-Aug-16 121.8 118.0 110.9 128.5 109.6 117.0 143.0 3.8 128-Aug-16 118.4 118.1 113.0 129.0 101.9 108.2 140.1 4.1 4.4 4-5ep-16 118.1 118.2 111.8 127.1 101.8 110.1 139.9 4.0 11.5 11.5 118.6 118.2 118.8 127.1 101.8 110.1 139.9 4.0 11.5 11.5 116.6 118.2 116.8 127.1 101.8 110.1 139.9 4.0 11.5 11.5 116.6 117.5 116.6 117.5 116.6 117.5 118.0 117.1 115.7 129.8 100.7 108.6 133.5 4.1 12.5 138.5 3.7 12.0 14.1 11.5 11.5 128.0 104.5 110.9 133.3 4.2 14.2 14.0 14.5 14.0 14.5 14.0 14.5 14.0 14.5 14.0 14.5 14.0 14.5 14.0 14.5 14.0 14.5 14.0 14.5 14.0 14.5 14.0 14.5 14.0 14.5 14.0 14.5 14.0 14.5 14.0 14.5 14.0 14.5 14.0 14.5 14.0 14.5 14.0 14.5 14.0 14.0 14.0 14.0 14.0 14.0 14.0 14.0									
28-Aug-16	14-Aug-16	117.6	116.5	109.5	126.7	104.0	111.6	136.1	4.0
4-Sep-16   114.3   118.0   110.0   127.5   94.2   105.3   134.7   4.3     11-Sep-16   118.1   118.2   111.8   127.1   101.8   110.1   139.9   4.0     18-Sep-16   120.6   117.5   116.6   109.8   124.8   100.7   108.6   133.5   4.1     18-Sep-16   120.6   117.9   118.0   112.6   128.0   104.5   110.9   133.3   4.2     2-Oct-16   117.9   118.0   112.6   128.0   104.5   110.9   133.3   4.2     3-Oct-16   117.8   118.5   109.2   130.2   133.3   111.6   134.9   4.1     13-Oct-16   113.6   116.7   109.0   120.9   100.5   106.1   131.6   3.9     30-Oct-16   114.1   115.8   107.8   126.1   97.3   104.4   134.6   3.8     6-Nov-16   117.8   118.5   111.0   128.3   104.9   109.8   135.2   3.8     13-Nov-16   118.2   115.9   110.1   128.8   106.2   113.6   134.3   3.9     20-Nov-16   115.5   116.4   112.4   126.8   106.2   113.6   134.3   3.9     27-Nov-16   115.4   116.7   110.7   125.6   101.0   108.4   131.3   4.2     4-Dec-16   118.6   116.9   110.9   131.1   13.9   110.8   136.6   4.4     11-Dec-16   118.4   115.7   110.1   128.4   91.7   108.9   128.1   4.0     11-Dec-16   118.4   115.7   110.1   128.4   91.7   108.9   128.1   4.0     12-2-Jan-17   117.0   117.5   108.8   128.0   100.0   109.3   138.9   4.8     29-Jan-17   118.1   118.6   112.5   128.2   105.4   106.0   138.3   4.5     5-Feb-17   117.5   118.0   108.7   127.9   105.7   111.0   134.4   4.4     12-Feb-17   116.4   117.3   109.8   125.6   101.7   110.2   134.5   4.2     19-Feb-17   113.1   115.0   104.5   121.3   100.3   107.0   132.3   4.7     19-Feb-17   113.1   115.0   104.5   121.3   100.3   107.0   132.3   4.7     19-Feb-17   113.1   115.0   104.5   121.3   100.3   107.0   132.3   4.7     19-Feb-17   113.8   113.2   104.6   124.8   99.6   106.2   133.4   4.3     2-Apr-17   114.8   112.5   107.6   121.9   92.3   102.3   132.3   4.6     2-Mar-17   112.6   113.1   105.5   121.2   97.0   103.3   132.3   4.6     2-Mar-17   112.6   113.1   105.5   121.2   97.0   103.3   132.3   4.6     30-Apr-17   114.8   112.5   107.6   121.9   92.3   102.3   132.3   4									
28-Sep-16 115.5 116.6 109.8 124.8 100.7 108.6 133.5 4.1 25-Sep-16 120.6 117.1 115.7 129.8 106.7 112.5 138.5 3.7 2-Oct-16 117.9 118.0 112.6 128.0 104.5 110.9 133.3 4.2 9-Oct-16 117.8 118.5 109.2 130.2 103.3 111.6 134.9 4.1 23-Oct-16 113.6 116.7 109.0 120.9 100.5 106.1 131.6 3.9 30-Oct-16 113.6 116.7 109.0 120.9 100.5 106.1 131.6 3.9 30-Oct-16 114.1 115.8 107.8 126.1 97.3 104.4 134.6 3.8 6-Nov-16 117.8 118.5 115.9 110.1 126.8 106.2 113.6 134.3 3.9 20-Nov-16 118.2 115.9 110.1 126.8 106.2 113.6 134.3 3.9 20-Nov-16 115.5 116.4 112.4 126.8 106.2 113.6 134.3 3.9 27-Nov-16 115.5 116.4 110.7 125.6 101.0 108.4 131.3 4.2 4-Dec-16 118.6 116.7 110.7 125.6 101.0 108.4 131.3 4.2 4-Dec-16 118.6 116.7 110.7 125.6 101.0 108.4 131.3 4.2 4-Dec-16 113.4 115.7 110.1 128.4 91.7 108.9 128.1 4.0 8-Jan-17 120.1 116.9 113.4 132.9 102.0 111.3 131.0 4.1 11-Dec-16 113.4 115.7 110.1 128.4 91.7 108.9 128.1 4.0 11-Dec-16 118.6 116.9 10.9 131.4 132.9 102.0 111.3 141.0 4.1 15-Jan-17 120.1 116.9 113.4 132.0 102.0 112.0 142.5 4.6 22-Jan-17 117.0 117.5 108.8 128.0 100.0 109.3 138.9 4.8 29-Jan-17 118.1 118.6 112.5 128.2 105.4 106.0 138.3 4.5 5-Feb-17 117.5 118.0 108.7 127.9 105.7 111.0 134.4 4.4 12-Feb-17 117.7 116.4 101.6 126.0 100.1 104.8 136.3 4.5 5-Feb-17 117.5 118.0 108.7 127.9 105.7 111.0 134.5 4.2 19-Feb-17 113.1 115.0 104.5 121.3 100.3 107.0 132.3 4.7 12-Feb-17 113.8 113.8 103.2 104.6 124.8 99.6 106.2 133.4 4.3 2-Apr-17 111.1 112.5 101.7 122.2 94.2 103.0 134.1 4.4 12-Feb-17 113.8 113.2 104.6 124.8 99.6 106.2 133.4 4.3 2-Apr-17 111.1 112.5 101.7 122.2 94.2 103.0 134.1 4.4 13-G-Mar-17 113.8 113.1 106.2 127.3 95.6 101.4 132.7 4.3 13-Apr-17 112.9 113.1 115.0 104.5 121.9 92.3 102.3 132.3 4.6 13-May-17 111.1 112.5 101.7 122.1 99.0 103.0 134.1 4.4 13-May-17 112.9 113.1 100.8 118.5 93.1 101.4 133.3 4.3 13-May-17 112.9 113.1 100.8 118.5 93.1 101.4 133.3 4.3 13-May-17 112.9 113.1 100.8 118.5 93.1 101.4 133.3 4.3 13-May-17 112.9 113.1 100.8 112.5 99.9 121.5 96.4 103.0 138.2 4.0 13-May-17 111.5 113.8 105.2 124.6 100.1 120.4 134.7 4.4 13-May-17 110.5 113	4-Sep-16	114.3	118.0	110.0	127.5	94.2	105.3	134.7	4.3
2-5-ep-16 17.9 118.0 112.6 128.0 104.5 110.9 133.3 4.2 9-0ct-16 117.5 117.9 111.9 128.9 102.9 111.7 132.2 4.5 16-0ct-16 117.5 117.9 111.9 128.9 102.9 111.7 132.2 4.5 16-0ct-16 117.8 118.5 110.0 120.9 100.5 106.1 131.6 3.9 30-0ct-16 114.1 115.8 118.5 107.8 120.9 100.5 106.1 131.6 3.9 30-0ct-16 114.1 115.8 111.0 128.3 104.9 109.8 135.2 3.8 13-Nov-16 118.2 115.9 110.1 126.8 106.2 133.6 134.3 3.9 20-Nov-16 118.5 115.5 116.4 112.4 126.8 100.3 105.1 132.9 3.9 20-Nov-16 118.5 116.9 110.9 121.1 126.8 100.3 105.1 132.9 3.9 20-Nov-16 118.6 116.9 110.9 121.1 103.9 110.8 136.6 4.4 11-Dec-16 118.4 115.7 110.1 128.4 91.7 108.9 128.1 4.0 8-Jan-17 120.1 116.9 110.9 131.1 103.9 110.8 136.6 4.4 11-Dec-16 118.4 115.7 100.1 128.4 91.7 108.9 128.1 4.0 8-Jan-17 120.1 116.9 110.9 132.1 128.9 102.0 111.3 441.0 4.1 15-Jan-17 119.3 117.9 108.0 132.0 102.0 112.0 142.5 4.6 22-Jan-17 117.0 117.5 108.8 128.0 100.0 109.3 138.9 4.8 23-Jan-17 118.1 118.6 112.5 128.2 105.4 106.0 138.3 4.5 5-Feb-17 117.5 118.0 108.7 127.9 105.7 111.0 134.5 4.2 13-Feb-17 117.5 118.0 108.7 127.9 105.7 111.0 134.5 4.2 13-Feb-17 113.1 115.0 104.5 121.3 100.3 107.0 132.3 4.7 12-Mar-17 113.1 115.0 104.5 121.3 100.3 107.0 132.3 4.7 12-Mar-17 113.1 115.0 104.5 121.3 100.3 107.0 132.3 4.7 12-Mar-17 113.1 115.0 104.5 121.2 97.0 103.3 132.8 4.1 12-Mar-17 113.1 115.0 104.5 121.3 100.3 107.0 132.3 4.7 12-Mar-17 113.1 115.0 104.5 121.3 100.3 107.0 132.3 4.7 12-Mar-17 113.1 115.0 104.5 121.3 100.3 107.0 132.3 4.7 12-Mar-17 113.1 115.0 104.5 121.3 100.3 107.0 132.3 4.7 12-Mar-17 113.1 115.0 104.5 121.2 97.0 103.3 132.8 4.1 12-Mar-17 112.0 114.5 105.5 121.2 97.0 103.3 132.8 4.1 12-Mar-17 113.1 115.0 104.5 121.3 100.3 107.0 132.3 4.7 12-Mar-17 113.1 115.0 104.5 121.3 100.3 107.0 132.3 4.7 12-Mar-17 112.1 114.1 100.8 113.9 99.5 121.5 98.6 106.6 139.7 4.7 13-Mar-17 112.9 112.1 108.9 123.3 93.5 100.6 138.0 4.0 13-Mar-17 112.1 112.1 108.9 123.3 93.5 100.6 138.0 4.0 14.4 14-Mar-17 112.5 113.0 103.3 122.5 121.5 93.8 103.5 140.7 4.3 11-Jun-17 112.9 112.1 108.9 123.3 93.5 100.6 138.0 4.0									
9-0c-16 117.5 117.9 111.9 128.9 102.9 111.7 132.2 4.5 16-0c-16 113.6 116.7 109.0 120.9 130.3 111.6 134.9 4.1 23-0c-16 113.6 116.7 109.0 120.9 100.5 106.1 131.6 3.9 30-0c-16 114.1 115.8 107.8 126.1 97.3 104.4 134.6 3.8 6-Nov-16 117.8 115.8 111.0 128.3 104.9 109.8 135.2 3.8 13-Nov-16 118.2 115.9 110.1 126.8 106.2 113.6 134.3 3.9 20-Nov-16 115.5 116.4 112.4 126.8 100.3 105.1 132.9 3.9 27-Nov-16 115.5 116.7 110.7 125.6 101.0 108.4 131.3 4.2 4-Dec-16 118.6 116.9 110.9 131.1 103.9 110.8 136.6 4.4 11-Dec-16 113.4 115.7 110.1 128.4 91.7 108.9 128.1 4.0 8-Jan-17 120.1 116.9 113.4 132.9 102.0 111.3 141.0 4.1 15-Jan-17 119.3 117.9 108.0 132.0 102.0 111.3 141.0 4.1 15-Jan-17 119.3 117.9 108.0 132.0 102.0 111.3 141.0 4.1 15-Jan-17 118.1 18.6 112.5 128.2 105.4 106.0 138.3 4.5 5-Feb-17 117.5 118.0 108.7 127.9 105.7 111.0 134.4 4.4 12-Feb-17 116.4 117.3 109.8 125.6 101.7 110.2 134.5 4.2 19-Feb-17 113.7 116.4 101.6 126.0 100.1 101.4 136.3 4.5 26-Feb-17 113.1 115.0 104.5 121.3 100.3 103.3 138.9 4.8 12-Mar-17 113.1 115.0 104.5 121.3 100.3 107.0 132.3 4.7 19-Mar-17 113.1 115.0 104.5 121.3 100.3 107.0 132.3 4.7 19-Mar-17 113.1 115.0 104.5 121.3 100.3 107.0 132.3 4.7 19-Mar-17 113.1 115.0 104.5 121.3 100.3 107.0 132.3 4.7 19-Mar-17 113.1 115.0 104.5 121.3 100.3 107.0 132.3 4.7 19-Mar-17 113.1 115.0 104.5 121.3 100.3 107.0 132.3 4.7 19-Mar-17 113.1 115.0 104.5 121.3 100.3 107.0 132.3 4.7 19-Mar-17 113.1 115.0 104.5 121.3 100.3 107.0 132.3 4.7 19-Mar-17 113.1 115.0 104.5 121.3 100.3 107.0 132.3 4.7 19-Mar-17 113.1 115.0 104.5 121.3 100.3 107.0 132.3 4.7 19-Mar-17 113.1 115.0 104.5 122.5 99.0 103.3 132.8 4.1 12-Mar-17 113.1 115.0 104.1 122.5 91.0 103.3 132.8 4.1 12-Mar-17 113.1 115.0 104.5 125.5 122.9 90.5 101.6 132.5 4.3 13-Mar-17 113.9 115.8 101.4 125.6 105.8 106.2 133.4 4.3 13-Mar-17 113.1 115.0 104.5 125.5 122.9 90.5 106.6 133.0 4.4 13-Mar-17 113.1 114.0 124.1 104.9 126.5 90.5 106.6 133.0 4.4 13-Mar-17 113.1 114.9 104.1 123.4 96.9 107.3 133.3 4.3 13-Mar-17 112.0 114.5 105.5 122.9 90.5 106.6 133.0 4.5 13-Mar-17 112.0 114.5 105.5 12.	25-Sep-16	120.6	117.1	115.7	129.8	106.7	112.5	138.5	3.7
16-0ct-16									
30-0ct-16 114.1 115.8 107.8 126.1 97.3 104.4 134.6 3.8 6-Nov-16 117.8 115.8 111.0 128.3 104.9 109.8 135.2 3.8 13-Nov-16 118.2 115.9 110.1 126.8 106.2 113.6 134.3 3.9 20-Nov-16 115.5 116.4 112.4 126.8 100.3 105.1 132.9 3.9 27-Nov-16 115.4 116.7 110.7 125.6 101.0 108.4 131.3 4.2 4-Dec-16 118.6 116.9 110.9 131.1 103.9 110.8 136.6 4.4 11-Dec-16 113.4 115.7 110.1 128.4 91.7 108.9 128.1 4.0 8-Jan-17 120.1 116.9 113.4 132.9 102.0 111.3 141.0 4.1 15-Jan-17 119.3 117.9 108.0 132.0 102.0 112.0 142.5 4.6 22-Jan-17 117.0 117.5 108.8 128.0 100.0 109.3 138.9 4.8 29-Jan-17 118.1 118.6 112.5 128.2 105.4 106.0 133.3 4.5 5-Feb-17 116.4 117.3 109.8 125.6 101.7 110.2 134.5 4.2 19-Feb-17 113.7 116.4 101.6 126.0 100.1 104.8 136.3 4.5 19-Feb-17 113.1 115.0 104.5 126.0 100.1 104.8 136.3 4.5 19-Feb-17 113.1 115.0 104.5 126.0 100.1 104.8 136.3 4.5 19-Feb-17 113.1 115.0 104.5 126.0 100.1 104.8 136.3 4.5 19-Feb-17 113.1 115.0 104.5 126.0 100.1 104.8 136.3 4.5 19-Feb-17 113.1 115.0 104.5 126.0 100.1 104.8 136.3 4.5 19-Feb-17 113.1 115.0 104.5 121.3 100.3 107.0 132.3 4.7 19-Mar-17 113.1 115.0 104.5 121.3 100.3 107.0 132.3 4.7 19-Mar-17 113.8 113.2 104.6 124.8 99.6 106.2 130.6 4.4 12-Mar-17 113.8 113.2 104.6 124.8 99.6 106.2 133.4 4.3 12-Mar-17 113.1 115.5 107.0 123.9 97.5 105.7 139.9 4.3 16-Apr-17 111.8 112.5 107.0 123.9 97.5 105.7 139.9 4.3 16-Apr-17 111.1 112.5 107.0 123.9 97.5 105.7 139.9 4.3 16-Apr-17 111.1 112.5 107.0 123.9 97.5 105.7 139.9 4.3 16-Apr-17 111.1 112.5 107.0 123.9 97.5 105.7 139.9 4.3 16-Apr-17 111.1 112.5 107.0 123.9 97.5 105.7 139.9 4.3 16-Apr-17 111.1 112.5 107.6 121.9 92.3 102.3 132.3 4.6 14.4 14.4 14.4 14.4 14.4 14.4 14.4	16-Oct-16	117.8	118.5	109.2	130.2	103.3	111.6	134.9	4.1
6-Nov-16 118.8 115.8 111.0 128.3 104.9 109.8 135.2 3.8 13-Nov-16 118.2 115.9 110.1 126.8 106.2 113.6 134.3 3.9 20-Nov-16 115.5 116.4 112.4 126.8 100.3 105.1 132.9 3.9 27-Nov-16 115.5 116.4 112.4 126.8 100.3 105.1 132.9 3.9 27-Nov-16 115.5 116.4 116.7 110.7 125.6 101.0 108.4 131.3 4.2 4-Dec-16 118.6 116.9 110.9 131.1 103.9 110.8 136.6 4.4 11-Dec-16 113.4 115.7 110.1 128.4 91.7 108.9 128.1 4.0 8-Jan-17 120.1 116.9 113.4 132.9 102.0 111.3 141.0 4.1 15-Jan-17 119.3 117.9 108.0 132.0 102.0 111.3 141.0 4.1 15-Jan-17 119.3 117.9 108.8 128.0 100.0 109.3 138.9 4.8 29-Jan-17 118.1 118.6 112.5 128.2 105.4 106.0 138.3 4.5 5-Feb-17 117.5 118.0 108.7 127.9 105.7 111.0 134.4 4.4 12-Feb-17 116.4 117.3 109.8 125.6 101.7 110.2 134.5 4.2 19-Feb-17 113.1 116.4 101.6 126.0 100.1 104.8 136.3 4.5 5-Mar-17 119.1 116.7 111.0 133.9 104.5 106.6 139.7 4.7 5-Mar-17 113.1 115.0 104.5 121.3 100.3 107.0 132.3 4.7 19-Mar-17 113.1 115.0 104.5 121.3 100.3 107.0 132.3 4.7 19-Mar-17 113.1 115.0 104.5 121.3 100.3 107.0 132.3 4.7 19-Mar-17 113.1 115.0 104.5 121.3 100.3 107.0 132.3 4.7 19-Mar-17 113.1 115.0 104.5 121.3 100.3 107.0 132.3 4.7 19-Mar-17 113.1 115.0 104.5 121.3 100.3 107.0 132.3 4.7 19-Mar-17 113.1 115.0 104.5 121.3 100.3 107.0 132.3 4.7 19-Mar-17 113.1 115.0 104.5 121.3 100.3 107.0 132.3 4.7 19-Mar-17 113.1 115.0 104.5 121.3 100.3 107.0 132.3 4.7 19-Mar-17 113.1 115.0 104.5 121.3 100.3 107.0 132.3 4.7 19-Mar-17 113.1 115.0 104.5 121.3 100.3 107.0 132.3 4.7 19-Mar-17 113.1 115.0 104.5 121.3 100.3 107.0 132.3 4.7 19-Mar-17 113.1 115.0 104.5 121.3 100.3 107.0 132.3 4.7 19-Mar-17 113.1 115.0 104.5 121.3 100.3 107.0 132.3 4.7 19-Mar-17 113.1 115.0 104.5 121.3 100.3 107.0 132.3 4.7 19-Mar-17 113.1 115.0 104.6 124.8 99.6 106.2 133.4 4.3 12.4 4.4 12-Mar-17 113.1 115.0 104.6 124.8 99.6 106.2 133.4 4.3 12.4 4.4 12-Mar-17 113.1 115.0 104.6 124.8 99.6 106.2 133.4 4.3 12.4 4.4 12.4 104.9 126.5 90.5 101.6 132.5 4.3 133.4 4.3 12.4 14.4 14.5 113.9 10.0 113.3 113.9 10.0 113.3 113.3 10.0 10.3 132.3 4.6 10.4 113.3 10.4 10.4 113.3 10.4 10.4 113.3 10.4 10.4									
20-Nov-16	6-Nov-16	117.8	115.8			104.9		135.2	3.8
27-Nov-16 115.4 116.7 110.7 125.6 101.0 108.4 131.3 4.2 11-Dec-16 113.4 115.7 110.1 128.4 91.7 108.9 128.1 4.0 8-Jan-17 120.1 116.9 113.4 115.7 110.1 128.4 91.7 108.9 128.1 4.0 115-Jan-17 119.3 117.9 108.0 132.0 102.0 111.3 141.0 4.1 125.3 4.6 22-Jan-17 119.0 117.5 108.8 128.0 100.0 109.3 138.9 4.8 29-Jan-17 118.1 118.6 112.5 128.2 105.4 106.0 138.3 4.5 5-Feb-17 117.5 118.0 108.7 127.9 105.7 111.0 134.4 4.4 12-Feb-17 116.4 117.3 109.8 125.6 101.7 110.2 134.5 4.5 26-Feb-17 113.7 116.4 101.6 126.0 100.1 104.8 136.3 4.5 26-Feb-17 113.1 115.0 104.5 105.6 105.8 106.6 139.7 4.7 5-Mar-17 113.1 115.0 104.5 105.5 121.2 97.0 103.3 127.8 4.1 12-Mar-17 113.8 113.2 104.6 124.8 99.6 105.7 105.7 105.7 139.9 4.3 126-Mar-17 114.8 112.5 101.7 122.2 94.2 103.0 134.1 4.4 9-Apr-17 114.8 112.5 101.7 112.6 113.1 106.2 127.3 97.5 105.7 139.9 4.3 16-Apr-17 111.3 112.5 107.6 121.9 97.5 105.7 139.9 4.3 16-Apr-17 111.3 112.5 107.6 121.9 97.5 105.7 139.9 4.3 16-Apr-17 111.3 112.5 107.6 121.9 97.5 105.7 139.9 4.3 16-Apr-17 111.1 112.5 101.7 122.2 94.2 103.0 134.1 4.4 9-Apr-17 112.6 113.1 106.2 127.3 97.5 105.7 139.9 4.3 16-Apr-17 111.1 112.5 107.6 121.9 92.3 107.0 133.3 132.8 4.1 14.4 14-May-17 109.4 111.1 100.8 118.5 93.1 101.4 133.3 4.5 128.9 10.4 133.3 4.6 14.9 14.9 14.9 14.9 14.9 14.9 14.9 14.9									
11-Dec-16   113.4   115.7   110.1   128.4   91.7   108.9   128.1   4.0	27-Nov-16	115.4	116.7	110.7	125.6	101.0	108.4	131.3	4.2
Selan-17   120.1   116.9   113.4   132.9   102.0   111.3   141.0   4.1									
22-Jan-17 117.0 117.5 108.8 128.0 100.0 109.3 138.9 4.8 29-Jan-17 118.1 118.6 112.5 128.2 105.4 106.0 138.3 4.5 5-Feb-17 117.5 118.0 108.7 127.9 105.7 111.0 134.4 4.4 12-Feb-17 116.4 117.3 109.8 125.6 101.7 110.2 134.5 4.2 19-Feb-17 113.7 116.4 101.6 126.0 100.1 104.8 136.3 4.5 26-Feb-17 119.1 116.7 111.0 133.9 104.5 106.6 139.7 4.7 5-Mar-17 113.9 115.8 101.4 125.6 105.8 106.2 130.6 4.4 12-Mar-17 113.1 115.0 104.5 121.3 100.3 107.0 132.3 4.7 19-Mar-17 112.0 114.5 105.5 121.2 97.0 103.3 132.8 4.1 26-Mar-17 113.8 113.2 104.6 124.8 99.6 106.2 133.4 4.3 2-Apr-17 111.1 112.5 101.7 122.2 94.2 103.0 134.1 4.4 9-Apr-17 114.8 112.9 107.0 123.9 97.5 105.7 139.9 4.3 16-Apr-17 112.6 113.1 106.2 127.3 95.6 101.4 132.7 4.3 23-Apr-17 111.2 112.4 104.9 126.5 90.5 101.6 132.5 4.3 30-Apr-17 111.3 112.5 107.6 121.9 92.3 102.3 132.3 4.6 7-May-17 112.3 111.9 104.1 123.4 96.9 107.3 130.1 4.4 14-May-17 109.4 111.1 100.8 118.5 93.1 101.4 133.3 4.3 1-May-17 110.5 110.9 100.0 120.3 93.9 102.0 136.3 4.5 28-May-17 112.9 111.1 99.9 118.3 97.2 106.7 139.1 4.0 4-Jun-17 112.9 111.1 108.9 123.3 93.5 100.6 138.0 4.0 18-Jun-17 112.9 111.1 108.9 123.3 93.5 100.6 138.0 4.0 18-Jun-17 112.5 113.0 103.7 122.5 99.9 121.5 98.6 103.3 141.5 4.3 11-Jun-17 112.9 112.1 108.9 123.3 93.5 100.6 138.0 4.0 18-Jun-17 112.5 113.0 103.7 122.5 99.9 121.5 98.6 103.3 141.5 4.3 11-Jun-17 112.9 112.1 108.9 123.3 93.5 100.6 138.0 4.0 18-Jun-17 112.4 112.6 100.1 123.6 94.1 103.4 140.7 4.4 25-Jun-17 112.5 113.0 103.7 122.5 93.8 103.5 140.7 4.3 11-Jun-17 112.9 112.1 108.9 123.3 93.5 100.6 138.0 4.0 18-Jun-17 112.5 113.0 103.7 122.5 93.8 103.5 140.7 4.3 11-Jun-17 112.9 112.1 108.9 123.5 93.8 103.5 140.7 4.3 11-Jun-17 112.9 112.1 108.9 123.5 93.8 103.5 140.7 4.4 25-Jun-17 113.8 112.5 107.6 100.1 123.6 94.1 103.4 140.7 4.4 25-Jun-17 113.8 112.5 107.6 100.1 123.6 94.1 103.4 140.7 4.4 25-Jun-17 113.8 112.5 100.6 103.7 122.5 100.0 106.1 140.0 4.3 11-Jun-17 112.9 113.8 105.2 121.5 93.8 103.5 140.7 4.4 25-Jun-17 113.8 114.9 106.8 120.7 101.4 104.9 134.7 4.5			116.9						
29-Jan-17         118.1         118.6         112.5         128.2         105.4         106.0         138.3         4.5           5-Feb-17         117.5         118.0         108.7         127.9         105.7         111.0         134.4         4.4           12-Feb-17         116.4         117.3         109.8         125.6         101.7         110.2         134.5         4.2           19-Feb-17         113.7         116.4         101.6         126.0         100.1         104.8         136.3         4.5           26-Feb-17         119.1         116.7         111.0         133.9         104.5         106.6         139.7         4.7           5-Mar-17         113.9         115.8         101.4         125.6         105.8         106.2         130.6         4.4           12-Mar-17         113.1         115.0         104.5         121.3         100.3         107.0         132.3         4.7           19-Mar-17         113.8         113.2         104.6         124.8         99.6         106.2         133.4         4.3           2-Apr-17         111.1         112.5         101.7         122.2         94.2         103.0         134.1         4.4									
12-Feb-17   116.4   117.3   109.8   125.6   101.7   110.2   134.5   4.2     19-Feb-17   113.7   116.4   101.6   126.0   100.1   104.8   136.3   4.5     26-Feb-17   119.1   116.7   111.0   133.9   104.5   106.6   139.7   4.7     5-Mar-17   113.9   115.8   101.4   125.6   105.8   106.2   130.6   4.4     12-Mar-17   113.1   115.0   104.5   121.3   100.3   107.0   132.3   4.7     19-Mar-17   112.0   114.5   105.5   121.2   97.0   103.3   132.8   4.1     26-Mar-17   113.8   113.2   104.6   124.8   99.6   106.2   133.4   4.3     2-Apr-17   111.1   112.5   101.7   122.2   94.2   103.0   134.1   4.4     9-Apr-17   114.8   112.9   107.0   123.9   97.5   105.7   139.9   4.3     16-Apr-17   112.6   113.1   106.2   127.3   95.6   101.4   132.7   4.3     23-Apr-17   111.2   112.4   104.9   126.5   90.5   101.6   132.5   4.3     23-Apr-17   111.3   112.5   107.6   121.9   92.3   102.3   132.3   4.6     7-May-17   112.3   111.9   104.1   123.4   96.9   107.3   130.1   4.4     14-May-17   109.4   111.1   100.8   118.5   93.1   101.4   133.3   4.3     21-May-17   112.2   111.1   99.9   118.3   97.2   106.7   139.1   4.0     4-Jun-17   112.9   111.3   99.5   121.5   98.6   103.3   141.5   4.3     11-Jun-17   112.9   112.1   108.9   123.3   93.5   100.6   138.0   4.0     18-Jun-17   112.4   112.6   100.1   123.6   94.1   103.4   140.7   4.4     25-Jun-17   114.5   112.9   105.2   121.5   93.8   101.8   137.5   4.4     25-Jun-17   115.1   113.0   103.3   126.0   93.8   101.8   137.5   4.4     25-Jun-17   118.4   114.8   103.9   123.5   113.6   113.1   141.2   4.4     26-Aug-17   115.1   113.7   114.9   106.8   120.7   101.4   104.9   134.7   4.5     13-Aug-17   115.7   114.7   104.7   123.0   95.3   105.1   130.6   4.6     13-Aug-17   111.7   114.7   104.7   123.0   95.3   105.1   130.6   4.6     13-Aug-17   111.7   114.7   104.7   123.0   95.3   105.1   130.6   4.6     13-Aug-17   111.7   114.7   104.7   123.0   95.3   105.1   130.6   4.6     13-Aug-17   111.7   114.7   104.7   123.0   95.3   105.1   130.6   4.6	29-Jan-17	118.1	118.6	112.5	128.2	105.4	106.0	138.3	4.5
19-Feb-17       113.7       116.4       101.6       126.0       100.1       104.8       136.3       4.5         26-Feb-17       119.1       116.7       111.0       133.9       104.5       106.6       139.7       4.7         5-Mar-17       113.9       115.8       101.4       125.6       105.8       106.2       130.6       4.4         12-Mar-17       113.1       115.0       104.5       121.3       100.3       107.0       132.3       4.7         19-Mar-17       112.0       114.5       105.5       121.2       97.0       103.3       132.8       4.1         26-Mar-17       113.8       113.2       104.6       124.8       99.6       106.2       133.4       4.3         2-Apr-17       111.1       112.5       101.7       122.2       94.2       103.0       134.1       4.4         9-Apr-17       114.8       112.9       107.0       123.9       97.5       105.7       139.9       4.3         16-Apr-17       111.2       112.4       104.9       126.5       90.5       101.4       132.7       4.3         30-Apr-17       111.3       112.5       107.6       121.9       92.3       102.									
5-Mar-17         113.9         115.8         101.4         125.6         105.8         106.2         130.6         4.4           12-Mar-17         113.1         115.0         104.5         121.3         100.3         107.0         132.3         4.7           19-Mar-17         112.0         114.5         105.5         121.2         97.0         103.3         132.8         4.1           26-Mar-17         113.8         113.2         104.6         124.8         99.6         106.2         133.4         4.3           2-Apr-17         111.1         112.5         101.7         122.2         94.2         103.0         134.1         4.4           9-Apr-17         114.8         112.9         107.0         123.9         97.5         105.7         139.9         4.3           16-Apr-17         112.6         113.1         106.2         127.3         95.6         101.4         132.7         4.3           23-Apr-17         111.2         112.4         104.9         126.5         90.5         101.6         132.5         4.3           30-Apr-17         112.3         112.3         104.1         123.4         96.9         107.3         130.1         4.4	19-Feb-17	113.7	116.4	101.6	126.0	100.1	104.8	136.3	4.5
12-Mar-17 113.1 115.0 104.5 121.3 100.3 107.0 132.3 4.7 19-Mar-17 112.0 114.5 105.5 121.2 97.0 103.3 132.8 4.1 26-Mar-17 113.8 113.2 104.6 124.8 99.6 106.2 133.4 4.3  2-Apr-17 111.1 112.5 101.7 122.2 94.2 103.0 134.1 4.4  9-Apr-17 114.8 112.9 107.0 123.9 97.5 105.7 139.9 4.3  16-Apr-17 112.6 113.1 106.2 127.3 95.6 101.4 132.7 4.3  23-Apr-17 111.2 112.4 104.9 126.5 90.5 101.6 132.5 4.3  30-Apr-17 111.3 112.5 107.6 121.9 92.3 102.3 132.3 4.6  7-May-17 112.3 111.9 104.1 123.4 96.9 107.3 130.1 4.4  14-May-17 109.4 111.1 100.8 118.5 93.1 101.4 133.3 4.3  21-May-17 10.5 110.9 100.0 120.3 93.9 102.0 136.3 4.5  28-May-17 112.2 111.1 99.9 118.3 97.2 106.7 139.1 4.0  4-Jun-17 112.9 111.3 19.9 103.1 103.3 93.5 100.6 138.0 4.0  11-Jun-17 112.9 112.1 108.9 123.3 93.5 100.6 138.0 4.0  18-Jun-17 112.4 112.6 100.1 123.6 94.1 103.4 140.7 4.4  25-Jun-17 114.5 112.9 103.7 122.5 100.0 106.1 140.0 4.3  9-Jul-17 114.5 112.9 103.7 122.5 100.0 106.1 140.0 4.3  9-Jul-17 114.5 112.9 103.7 122.5 100.0 106.1 140.0 4.3  9-Jul-17 115.1 113.8 105.2 124.6 101.2 104.5 140.0 4.2  30-Jul-17 118.4 114.8 103.9 123.5 113.6 113.1 141.2 4.4  23-Jul-17 118.4 114.8 103.9 123.5 113.6 113.1 141.2 4.4  6-Aug-17 113.7 114.9 106.8 120.7 101.4 104.9 134.7 4.5  13-Aug-17 111.7 114.7 104.7 123.0 95.3 105.1 130.6 4.6									
19-Mar-17 112.0 114.5 105.5 121.2 97.0 103.3 132.8 4.1 26-Mar-17 113.8 113.2 104.6 124.8 99.6 106.2 133.4 4.3  2-Apr-17 111.1 112.5 101.7 122.2 94.2 103.0 134.1 4.4 9-Apr-17 114.8 112.9 107.0 123.9 97.5 105.7 139.9 4.3  16-Apr-17 112.6 113.1 106.2 127.3 95.6 101.4 132.7 4.3  23-Apr-17 111.2 112.4 104.9 126.5 90.5 101.6 132.5 4.3  30-Apr-17 111.3 112.5 107.6 121.9 92.3 102.3 132.3 4.6  7-May-17 112.3 111.9 104.1 123.4 96.9 107.3 130.1 4.4  14-May-17 109.4 111.1 100.8 118.5 93.1 101.4 133.3 4.3  21-May-17 105 110.9 100.0 120.3 93.9 102.0 136.3 4.5  28-May-17 112.2 111.1 99.9 118.3 97.2 106.7 139.1 4.0  4-Jun-17 112.9 111.3 99.5 121.5 98.6 103.3 141.5 4.3  11-Jun-17 112.9 112.1 108.9 123.3 93.5 100.6 138.0 4.0  18-Jun-17 112.4 112.6 100.1 123.6 94.1 103.4 140.7 4.4  25-Jun-17 114.5 112.9 103.7 122.5 100.0 106.1 140.0 4.3  9-Jul-17 113.0 112.9 103.7 122.5 100.0 106.1 140.0 4.3  9-Jul-17 113.0 112.9 105.2 121.5 93.8 103.5 140.7 4.3  16-Jul-17 112.5 113.0 103.3 126.0 93.8 101.8 137.5 4.4  23-Jul-17 115.1 113.8 105.2 124.6 101.2 104.5 140.0 4.2  30-Jul-17 118.4 114.8 103.9 123.5 113.6 113.1 141.2 4.4  6-Aug-17 113.7 114.9 106.8 120.7 101.4 104.9 134.7 4.5  13-Aug-17 111.7 114.7 104.7 123.0 95.3 105.1 130.6 4.6	12-Mar-17	113.1	115.0	104.5	121.3	100.3	107.0	132.3	4.7
2-Apr-17 111.1 112.5 101.7 122.2 94.2 103.0 134.1 4.4 9-Apr-17 114.8 112.9 107.0 123.9 97.5 105.7 139.9 4.3 16-Apr-17 112.6 113.1 106.2 127.3 95.6 101.4 132.7 4.3 23-Apr-17 111.2 112.4 104.9 126.5 90.5 101.6 132.5 4.3 30-Apr-17 111.3 112.5 107.6 121.9 92.3 102.3 132.3 4.6 7-May-17 112.3 111.9 104.1 123.4 96.9 107.3 130.1 4.4 14-May-17 109.4 111.1 100.8 118.5 93.1 101.4 133.3 4.3 21-May-17 110.5 110.9 100.0 120.3 93.9 102.0 136.3 4.5 28-May-17 112.2 111.1 99.9 118.3 97.2 106.7 139.1 4.0 4-Jun-17 112.9 111.3 99.5 121.5 98.6 103.3 141.5 4.3 11-Jun-17 112.9 112.1 108.9 123.3 93.5 100.6 138.0 4.0 18-Jun-17 112.4 112.6 100.1 123.6 94.1 103.4 140.7 4.4 125-Jun-17 112.9 111.8 112.5 99.9 121.5 96.4 103.0 138.2 4.0 2-Jul-17 114.5 112.9 103.7 122.5 100.0 106.1 140.0 4.3 9-Jul-17 113.0 112.9 105.2 121.5 93.8 103.5 140.7 4.3 16-Jun-17 112.5 113.0 103.3 126.0 93.8 101.8 137.5 4.4 23-Jul-17 112.5 113.0 103.3 126.0 93.8 101.8 137.5 4.4 23-Jul-17 115.1 113.8 105.2 124.6 101.2 104.5 140.0 4.2 30-Jul-17 118.4 114.8 103.9 123.5 113.6 113.1 141.2 4.4 23-Jul-17 118.4 114.8 103.9 123.5 113.6 113.1 141.2 4.4 6-Aug-17 113.7 114.9 106.8 120.7 101.4 104.9 134.7 4.5 13-Aug-17 111.7 114.7 104.7 123.0 95.3 105.1 130.6 4.6		112.0	114.5	105.5	121.2	97.0	103.3	132.8	
9-Apr-17         114.8         112.9         107.0         123.9         97.5         105.7         139.9         4.3           16-Apr-17         112.6         113.1         106.2         127.3         95.6         101.4         132.7         4.3           23-Apr-17         111.2         112.4         104.9         126.5         90.5         101.6         132.5         4.3           30-Apr-17         111.3         112.5         107.6         121.9         92.3         102.3         132.3         4.6           7-May-17         112.3         111.9         104.1         123.4         96.9         107.3         130.1         4.4           14-May-17         109.4         111.1         100.8         118.5         93.1         101.4         133.3         4.3           21-May-17         110.5         110.9         100.0         120.3         93.9         102.0         136.3         4.5           28-May-17         112.2         111.1         99.9         118.3         97.2         106.7         139.1         4.0           4-Jun-17         112.9         112.1         108.9         123.3         93.5         100.6         138.0         4.0      <									
23-Apr-17         111.2         112.4         104.9         126.5         90.5         101.6         132.5         4.3           30-Apr-17         111.3         112.5         107.6         121.9         92.3         102.3         132.3         4.6           7-May-17         112.3         111.9         104.1         123.4         96.9         107.3         130.1         4.4           14-May-17         109.4         111.1         100.8         118.5         93.1         101.4         133.3         4.3           21-May-17         110.5         110.9         100.0         120.3         93.9         102.0         136.3         4.5           28-May-17         112.2         111.1         99.9         118.3         97.2         106.7         139.1         4.0           4-Jun-17         112.9         111.3         99.5         121.5         98.6         103.3         141.5         4.3           11-Jun-17         112.9         112.1         108.9         123.3         93.5         100.6         138.0         4.0           18-Jun-17         112.4         112.6         100.1         123.6         94.1         103.4         140.7         4.4      <									
30-Apr-17         111.3         112.5         107.6         121.9         92.3         102.3         132.3         4.6           7-May-17         112.3         111.9         104.1         123.4         96.9         107.3         130.1         4.4           14-May-17         109.4         111.1         100.8         118.5         93.1         101.4         133.3         4.3           21-May-17         110.5         110.9         100.0         120.3         93.9         102.0         136.3         4.5           28-May-17         112.2         111.1         99.9         118.3         97.2         106.7         139.1         4.0           4-Jun-17         112.9         111.3         99.5         121.5         98.6         103.3         141.5         4.3           11-Jun-17         112.9         112.1         108.9         123.3         93.5         100.6         138.0         4.0           18-Jun-17         112.4         112.6         100.1         123.6         94.1         103.4         140.7         4.4           25-Jun-17         111.8         112.5         99.9         121.5         96.4         103.0         138.2         4.0 <t< td=""><td></td><td></td><td></td><td></td><td></td><td></td><td></td><td></td><td></td></t<>									
7-May-17 112.3 111.9 104.1 123.4 96.9 107.3 130.1 4.4 14-May-17 109.4 111.1 100.8 118.5 93.1 101.4 133.3 4.3 21-May-17 110.5 110.9 100.0 120.3 93.9 102.0 136.3 4.5 28-May-17 112.2 111.1 99.9 118.3 97.2 106.7 139.1 4.0 4-Jun-17 112.9 111.3 99.5 121.5 98.6 103.3 141.5 4.3 11-Jun-17 112.9 112.1 108.9 123.3 93.5 100.6 138.0 4.0 18-Jun-17 112.4 112.6 100.1 123.6 94.1 103.4 140.7 4.4 25-Jun-17 111.8 112.5 99.9 121.5 96.4 103.0 138.2 4.0 2-Jul-17 114.5 112.9 103.7 122.5 100.0 106.1 140.0 4.3 9-Jul-17 113.0 112.9 105.2 121.5 93.8 103.5 140.7 4.3 16-Jul-17 112.5 113.0 103.3 126.0 93.8 101.8 137.5 4.4 23-Jul-17 115.1 113.8 105.2 124.6 101.2 104.5 140.0 4.2 30-Jul-17 118.4 114.8 103.9 123.5 113.6 113.1 141.2 4.4 6-Aug-17 113.7 114.7 104.7 123.0 95.3 105.1 130.6 4.6									
21-May-17     110.5     110.9     100.0     120.3     93.9     102.0     136.3     4.5       28-May-17     112.2     111.1     99.9     118.3     97.2     106.7     139.1     4.0       4-Jun-17     112.9     111.3     99.5     121.5     98.6     103.3     141.5     4.3       11-Jun-17     112.9     112.1     108.9     123.3     93.5     100.6     138.0     4.0       18-Jun-17     112.4     112.6     100.1     123.6     94.1     103.4     140.7     4.4       25-Jun-17     111.8     112.5     99.9     121.5     96.4     103.0     138.2     4.0       2-Jul-17     114.5     112.9     103.7     122.5     100.0     106.1     140.0     4.3       9-Jul-17     113.0     112.9     105.2     121.5     93.8     103.5     140.7     4.3       16-Jul-17     112.5     113.0     103.3     126.0     93.8     101.8     137.5     4.4       23-Jul-17     115.1     113.8     105.2     124.6     101.2     104.5     140.0     4.2       30-Jul-17     118.4     114.8     103.9     123.5     113.6     113.1     141.2     4.4 <td>7-May-17</td> <td>112.3</td> <td>111.9</td> <td>104.1</td> <td>123.4</td> <td>96.9</td> <td>107.3</td> <td>130.1</td> <td>4.4</td>	7-May-17	112.3	111.9	104.1	123.4	96.9	107.3	130.1	4.4
28-May-17     112.2     111.1     99.9     118.3     97.2     106.7     139.1     4.0       4-Jun-17     112.9     111.3     99.5     121.5     98.6     103.3     141.5     4.3       11-Jun-17     112.9     112.1     108.9     123.3     93.5     100.6     138.0     4.0       18-Jun-17     112.4     112.6     100.1     123.6     94.1     103.4     140.7     4.4       25-Jun-17     111.8     112.5     99.9     121.5     96.4     103.0     138.2     4.0       2-Jul-17     114.5     112.9     103.7     122.5     100.0     106.1     140.0     4.3       9-Jul-17     113.0     112.9     105.2     121.5     93.8     103.5     140.7     4.3       16-Jul-17     112.5     113.0     103.3     126.0     93.8     101.8     137.5     4.4       23-Jul-17     115.1     113.8     105.2     124.6     101.2     104.5     140.0     4.2       30-Jul-17     118.4     114.8     103.9     123.5     113.6     113.1     141.2     4.4       6-Aug-17     113.7     114.9     106.8     120.7     101.4     104.9     134.7     4.5 <td></td> <td></td> <td></td> <td></td> <td></td> <td></td> <td></td> <td></td> <td></td>									
11-Jun-17   112.9   112.1   108.9   123.3   93.5   100.6   138.0   4.0	28-May-17	112.2	111.1	99.9	118.3	97.2	106.7	139.1	4.0
18-Jun-17     112.4     112.6     100.1     123.6     94.1     103.4     140.7     4.4       25-Jun-17     111.8     112.5     99.9     121.5     96.4     103.0     138.2     4.0       2-Jul-17     114.5     112.9     103.7     122.5     100.0     106.1     140.0     4.3       9-Jul-17     113.0     112.9     105.2     121.5     93.8     103.5     140.7     4.3       16-Jul-17     112.5     113.0     103.3     126.0     93.8     101.8     137.5     4.4       23-Jul-17     115.1     113.8     105.2     124.6     101.2     104.5     140.0     4.2       30-Jul-17     118.4     114.8     103.9     123.5     113.6     113.1     141.2     4.4       6-Aug-17     113.7     114.9     106.8     120.7     101.4     104.9     134.7     4.5       13-Aug-17     111.7     114.7     104.7     123.0     95.3     105.1     130.6     4.6									
2-Jul-17     114.5     112.9     103.7     122.5     100.0     106.1     140.0     4.3       9-Jul-17     113.0     112.9     105.2     121.5     93.8     103.5     140.7     4.3       16-Jul-17     112.5     113.0     103.3     126.0     93.8     101.8     137.5     4.4       23-Jul-17     115.1     113.8     105.2     124.6     101.2     104.5     140.0     4.2       30-Jul-17     118.4     114.8     103.9     123.5     113.6     113.1     141.2     4.4       6-Aug-17     113.7     114.9     106.8     120.7     101.4     104.9     134.7     4.5       13-Aug-17     111.7     114.7     104.7     123.0     95.3     105.1     130.6     4.6	18-Jun-17	112.4	112.6	100.1	123.6	94.1	103.4	140.7	4.4
9-Jul-17     113.0     112.9     105.2     121.5     93.8     103.5     140.7     4.3       16-Jul-17     112.5     113.0     103.3     126.0     93.8     101.8     137.5     4.4       23-Jul-17     115.1     113.8     105.2     124.6     101.2     104.5     140.0     4.2       30-Jul-17     118.4     114.8     103.9     123.5     113.6     113.1     141.2     4.4       6-Aug-17     113.7     114.9     106.8     120.7     101.4     104.9     134.7     4.5       13-Aug-17     111.7     114.7     104.7     123.0     95.3     105.1     130.6     4.6									
23-Jul-17     115.1     113.8     105.2     124.6     101.2     104.5     140.0     4.2       30-Jul-17     118.4     114.8     103.9     123.5     113.6     113.1     141.2     4.4       6-Aug-17     113.7     114.9     106.8     120.7     101.4     104.9     134.7     4.5       13-Aug-17     111.7     114.7     104.7     123.0     95.3     105.1     130.6     4.6	9-Jul-17	113.0	112.9	105.2	121.5	93.8	103.5	140.7	4.3
30-Jul-17     118.4     114.8     103.9     123.5     113.6     113.1     141.2     4.4       6-Aug-17     113.7     114.9     106.8     120.7     101.4     104.9     134.7     4.5       13-Aug-17     111.7     114.7     104.7     123.0     95.3     105.1     130.6     4.6									
<b>13-Aug-17</b> 111.7 114.7 104.7 123.0 95.3 105.1 130.6 4.6	30-Jul-17	118.4	114.8	103.9	123.5	113.6	113.1	141.2	4.4

## **IMPORTANT NOTICE**

The distribution of this document or streaming of this video broadcast (as applicable, "publication") may be restricted by law in certain jurisdictions. Persons who receive this publication must inform themselves about and observe all relevant restrictions. Disclaimer for all jurisdictions: Except if otherwise specified below, this publication is issued and distributed in your country/region by Australia and New Zealand Banking Group Limited (ABN 11 005 357 522) ("ANZ"), on the basis that it is only for the information of the specified recipient or permitted user of the relevant website (collectively, "recipient"). This publication is confidential and may not be reproduced, distributed or published by any recipient for any purpose. It is general information and has been prepared without taking into account the objectives, financial situation or needs of any person. Nothing in this publication is intended to be an offer to sell, or a solicitation of an offer to buy, any product, instrument or investment, to effect any transaction or to conclude any legal act of any kind. If, despite the foregoing, any services or products referred to in this publication are deemed to be offered in the jurisdiction in which this publication is received or accessed, no such service or product is intended for nor available to persons resident in that jurisdiction if it would be contradictory to local law or regulation. Such local laws, regulations and other limitations always apply with non-exclusive jurisdiction of local courts. Certain financial products may be subject to mandatory clearing, regulatory reporting and/or other related obligations. These obligations may vary by jurisdiction and be subject to frequent amendment. Before making an investment decision, recipients should seek independent financial, legal, tax and other relevant advice having regard to their particular circumstances. The views and recommendations expressed in this publication are the author's. They are based on information known by the author and on sources which the author believes to be reliable, but may involve material elements of subjective judgement and analysis. Unless specifically stated otherwise: they are current on the date of this publication and are subject to change without notice; and, all price information is indicative only. Any of the views and recommendations which comprise estimates, forecasts or other projections, are subject to significant uncertainties and contingencies that cannot reasonably be anticipated. On this basis, such views and recommendations may not always be achieved or prove to be correct. Indications of past performance in this publication will not necessarily be repeated in the future. No representation is being made that any investment will or is likely to achieve profits or losses similar to those achieved in the past, or that significant losses will be avoided. Additionally, this publication may contain 'forward looking statements'. Actual events or results or actual performance may differ materially from those reflected or contemplated in such forward looking statements. All investments entail a risk and may result in both profits and losses. Foreign currency rates of exchange may adversely affect the value, price or income of any products or services described in this publication. The products and services described in this publication are not suitable for all investors, and transacting in these products or services may be considered risky. ANZ and its related bodies corporate and affiliates, and the officers, employees, contractors and agents of each of them (including the author) ("Affiliates"), do not make any representation as to the accuracy, completeness or currency of the views or recommendations expressed in this publication. Neither ANZ nor its Affiliates accept any responsibility to inform you of any matter that subsequently comes to their notice, which may affect the accuracy, completeness or currency of the information in this publication. Except as required by law, and only to the extent so required: neither ANZ nor its Affiliates warrant or guarantee the performance of any of the products or services described in this publication or any return on any associated investment; and, ANZ and its Affiliates expressly disclaim any responsibility and shall not be liable for any loss, damage, claim, liability, proceedings, cost or expense ("Liability") arising directly or indirectly and whether in tort (including negligence), contract, equity or otherwise out of or in connection with this publication. If this publication has been distributed by electronic transmission, such as e-mail, then such transmission cannot be guaranteed to be secure or error-free as information could be intercepted, corrupted, lost, destroyed, arrive late or incomplete, or contain viruses. ANZ and its Affiliates do not accept any Liability as a result of electronic transmission of this publication. ANZ and its Affiliates may have an interest in the subject matter of this publication as follows: They may receive fees from customers for dealing in the products or services described in this publication, and their staff and introducers of business may share in such fees or receive a bonus that may be influenced by total sales. They or their customers may have or have had interests or long or short positions in the products or services described in this publication, and may at any time make purchases and/or sales in them as principal or agent. They may act or have acted as market-maker in products described in this publication. ANZ and its Affiliates may rely on information barriers and other arrangements to control the flow of information contained in one or more business areas within ANZ or within its Affiliates into other business areas of ANZ or of its Affiliates. This publication is published in accordance with ANZ's policies on Conflicts of Interest and Information Barriers. Copies of previous research reports are available on request to research@anz.com or online at ANZ Live www.live.anz.com. Please contact your ANZ point of contact with any questions about this publication including for further information on these disclosures of interest. Country/region specific information: Australia. This publication is distributed in Australia by ANZ. ANZ holds an Australian Financial Services licence no. 234527. A copy of ANZ's Financial Services Guide is available at http://www.anz.com/documents/AU/aboutANZ/FinancialServicesGuide.pdf and is available upon request from your ANZ point of contact. If trading strategies or recommendations are included in this publication, they are solely for the information of 'wholesale clients' (as defined in section 761G of the Corporations Act 2001 Cth). Persons who receive this publication must inform themselves about and observe all relevant restrictions. Brazil. This publication is distributed in Brazil by ANZ on a cross border basis and only following request by the recipient. No securities are being offered or sold in Brazil under this publication, and no securities have been and will not be registered with the Securities Commission - CVM. Brunei. Japan. Kuwait. Malaysia. Switzerland. Taiwan. This publication is distributed in each of Brunei, Japan, Kuwait, Malaysia, Switzerland and Taiwan by ANZ on a cross-border basis. Cambodia. APS222 Disclosure. The recipient acknowledges that although ANZ Royal Bank (Cambodia) Ltd. is a subsidiary of ANZ, it is a separate entity to ANZ and the obligations of ANZ Royal Bank (Cambodia) Ltd. do not constitute deposits or other liabilities of ANZ and ANZ is not required to meet the obligations of ANZ Royal Bank (Cambodia) Ltd. European Economic Area ("EEA"): United Kingdom. ANZ in the United Kingdom is authorised by the Prudential Regulation Authority ("PRA"). Subject to regulation by the Financial Conduct Authority ("FCA") and limited regulation by the PRA. Details about the extent of our regulation by the PRA are available from us on request. This publication is distributed in the United Kingdom by ANZ solely for the information of persons who would come within the FCA definition of "eligible counterparty" or "professional client". It is not intended for and must not be distributed to any person who would come within the FCA definition of "retail client". Nothing here excludes or restricts any duty or liability to a customer which ANZ may have under the UK Financial Services and Markets Act 2000 or under the regulatory system as defined in the Rules of the PRA and the FCA. Germany. This publication is distributed in Germany by the Frankfurt Branch of ANZ solely for the information of its clients. Other EEA countries. This publication is distributed in the EEA by ANZ Bank (Europe) Limited ("ANZBEL") which is authorised by the PRA and regulated by the FCA and the PRA in the United Kingdom, to persons who would come within the FCA definition of "eligible counterparty" or "professional client" in other countries in the EEA. This publication is distributed in those countries solely for the information of such persons upon their request. It is not intended for, and must not be distributed to, any person in those countries who would come within the FCA definition of "retail client". Fiji. For Fiji regulatory purposes, this publication and any views and recommendations are not to be deemed as investment advice. Fiji investors must seek licensed professional advice should they wish to make any investment in relation to this publication. Hong Kong. This publication is issued or distributed in Hong Kong by the Hong Kong branch of ANZ, which is registered at the Hong Kong Monetary Authority to conduct Type 1 (dealing in securities), Type 4 (advising on securities) and Type 6 (advising on corporate finance) regulated activities. The contents of this publication have not been reviewed by any regulatory authority in Hong Kong. If in doubt about the contents of this publication, you should obtain independent professional advice. India. This publication is distributed in India by ANZ on a cross-border basis. If this publication is received in India, only you (the specified recipient) may print it provided that before doing so, you specify on it your name and place of printing. Further copying or duplication of this publication is strictly prohibited.

## **IMPORTANT NOTICE**

Myanmar. This publication is intended to be of a general nature as part of customer service and marketing activities provided by ANZ in the course of implementing its functions as a licensed bank. This publication does not take into account your financial situation or goals and is not Securities Investment Advice (as that term is defined in the Myanmar Securities Transaction Law 2013). The contents of this publication have not been reviewed by any regulatory authority in Myanmar. If in doubt about the contents of this publication, you should obtain independent professional advice. New Zealand. This publication is intended to be of a general nature, does not take into account your financial situation or goals, and is not a personalised adviser service under the Financial Advisers Act 2008. Oman. This publication has been prepared by ANZ. ANZ neither has a registered business presence nor a representative office in Oman and does not undertake banking business or provide financial services in Oman. Consequently ANZ is not regulated by either the Central Bank of Oman or Oman's Capital Market Authority. The information contained in this publication is for discussion purposes only and neither constitutes an offer of securities in Oman as contemplated by the Commercial Companies Law of Oman (Royal Decree 4/74) or the Capital Market Law of Oman (Royal Decree 80/98), nor does it constitute an offer to sell, or the solicitation of any offer to buy non-Omani securities in Oman as contemplated by Article 139 of the Executive Regulations to the Capital Market Law (issued vide CMA Decision 1/2009). ANZ does not solicit business in Oman and the only circumstances in which ANZ sends information or material describing financial products or financial services to recipients in Oman, is where such information or material has been requested from ANZ and by receiving this publication, the person or entity to whom it has been dispatched by ANZ understands, acknowledges and agrees that this publication has not been approved by the CBO, the CMA or any other regulatory body or authority in Oman. ANZ does not market, offer, sell or distribute any financial or investment products or services in Oman and no subscription to any securities, products or financial services may or will be consummated within Oman. Nothing contained in this publication is intended to constitute Omani investment, legal, tax, accounting or other professional advice. People's Republic of China ("PRC"). Recipients must comply with all applicable laws and regulations of PRC, including any prohibitions on speculative transactions and CNY/CNH arbitrage trading. If and when the material accompanying this document is distributed by Australia and New Zealand Banking Group Limited (ABN 11 005 357 522) ("ANZ") or an affiliate (other than Australia and New Zealand Bank (China) Company Limited ("ANZ C")), the following statement and the text below is applicable: No action has been taken by ANZ or any affiliate which would permit a public offering of any products or services of such an entity or distribution or re-distribution of this document in the PRC. Accordingly, the products and services of such entities are not being offered or sold within the PRC by means of this document or any other document. This document may not be distributed, re-distributed or published in the PRC, except under circumstances that will result in compliance with any applicable laws and regulations. If and when the material accompanying this document relates to the products and/or services of ANZ C, the following statement and the text below is applicable: This document is distributed by ANZ C in the Mainland of the PRC. Qatar. This publication has not been, and will not be: lodged or registered with, or reviewed or approved by, the Qatar Central Bank ("QCB"), the Qatar Financial Centre ("QFC") Authority, QFC Regulatory Authority or any other authority in the State of Qatar ("Qatar"); or authorised or licensed for distribution in Qatar, and the information contained in this publication does not, and is not intended to, constitute a public offer or other invitation in respect of securities in Qatar or the QFC. The financial products or services described in this publication have not been & will not be: registered with the QCB, QFC Authority, QFC Regulatory Authority or any other governmental authority in Qatar; or authorised or licensed for offering, marketing, issue or sale, directly or indirectly, in Qatar. Accordingly, the financial products or services described in this publication are not being, and will not be, offered, issued or sold in Qatar, and this publication is not being, and will not be, distributed in Qatar. The offering, marketing, issue and sale of the financial products or services described in this publication and distribution of this publication is being made in, and is subject to the laws, regulations and rules of, jurisdictions outside of Qatar and the QFC. Recipients of this publication must abide by this restriction and not distribute this publication in breach of this restriction. This publication is being sent/issued to a limited number of institutional and/or sophisticated investors (i) upon their request and confirmation that they understand the statements above; and (ii) on the condition that it will not be provided to any person other than the original recipient, and is not for general circulation and may not be reproduced or used for any other purpose. Singapore. This publication is distributed in Singapore by the Singapore branch of ANZ solely for the information of "accredited investors", "expert investors" or (as the case may be) "institutional investors" (each term as defined in the Securities and Futures Act Cap. 289 of Singapore). ANZ is licensed in Singapore under the Banking Act Cap. 19 of Singapore and is exempted from holding a financial adviser's licence under Section 23(1)(a) of the Financial Advisers Act Cap. 100 of Singapore. In respect of any matters arising from, or in connection with the distribution of this publication in Singapore, contact your ANZ point of contact. United Arab Emirates. This publication is distributed in the United Arab Emirates ("UAE") or the Dubai International Financial Centre (as applicable) by ANZ. This publication: does not, and is not intended to constitute an offer of securities anywhere in the UAE; does not constitute, and is not intended to constitute the carrying on or engagement in banking, financial and/or investment consultation business in the UAE under the rules and regulations made by the Central Bank of the United Arab Emirates, the Emirates Securities and Commodities Authority or the United Arab Emirates Ministry of Economy; does not, and is not intended to constitute an offer of securities within the meaning of the Dubai International Financial Centre Markets Law No. 12 of 2004; and, does not constitute, and is not intended to constitute, a financial promotion, as defined under the Dubai International Financial Centre Regulatory Law No. 1 of 200. ANZ DIFC Branch is regulated by the Dubai Financial Services Authority ("DFSA"). The financial products or services described in this publication are only available to persons who qualify as "Professional Clients" or "Market Counterparty" in accordance with the provisions of the DFSA rules. In addition, ANZ has a representative office ("ANZ Representative Office") in Abu Dhabi regulated by the Central Bank of the United Arab Emirates. ANZ Representative Office is not permitted by the Central Bank of the United Arab Emirates to provide any banking services to clients in the UAE. United States. ANZ Securities, Inc. ("ANZSI") is a member of the Financial Industry Regulatory Authority ("FINRA") (www.finra.org) and registered with the SEC. ANZSI's address is 277 Park Avenue, 31st Floor, New York, NY 10172, USA (Tel: +1 212 801 9160 Fax: +1 212 801 9163). Except where this is an FX- related publication, this publication is distributed in the United States by ANZSI (a wholly owned subsidiary of ANZ), which accepts responsibility for its content. Information on any securities referred to in this publication may be obtained from ANZSI upon request. This publication or material is intended for institutional use only - not retail. If you are an institutional customer wishing to effect transactions in any securities referred to in this publication you must contact ANZSI, not its affiliates. ANZSI is authorised as a broker-dealer only for institutional customers, not for US Persons (as "US person" is defined in Regulation S under the US Securities Act of 1933, as amended) who are individuals. If you have registered to use this website or have otherwise received this publication and are a US Person who is an individual: to avoid loss, you should cease to use this website by unsubscribing or should notify the sender and you should not act on the contents of this publication in any way. Non-U.S. Analysts: Non-U.S. analysts may not be associated persons of ANZSI and therefore may not be subject to FINRA Rule 2242 restrictions on communications with subject company, public appearances and trading securities held by the analysts. Where this is an FX-related publication, it is distributed in the United States by ANZ's New York Branch, which is also located at 277 Park Avenue, 31st Floor, New York, NY 10172, USA (Tel: +1 212 801 916 0 Fax: +1 212 801 9163). Commodity-related products are not insured by any U.S. governmental agency, and are not guaranteed by ANZ or any of its affiliates. Transacting in these products may involve substantial risks and could result in a significant loss. You should carefully consider whether transacting in commodity-related products is suitable for you in light of your financial condition and investment objectives. Vietnam. This publication is distributed in Vietnam by ANZ or ANZ Bank (Vietnam) Limited, a subsidiary of ANZ. Please note that the contents of this publication have not been reviewed by any regulatory authority in Vietnam. If you are in any doubt about any of the contents of this publication, you should obtain independent professional advice. V2.2016